

# MIDDLE SEA INSURANCE



Mission Statement	2
Chairman's Statement	3
Board of Directors	10
Management	12
Business Review	14
Head Office, Branches and Agencies	21
Group Financial Highlights	22
Professional Services	23
Share Register Information	24
Directors' Report	25
Corporate Governance - Statement of Compliance	26
Report of the auditors on the Statement of Compliance on Corporate Governance	29
Statement of directors' responsibilities	30
Report of the auditors on the financial statements	31
Profit and Loss account - Technical account General business - Annual business	32
Profit and Loss account - Technical account General business - Fund business	33
Profit and Loss account - Technical account Long Term business	34
Profit and Loss account - Non-technical account	35
Balance sheet	36
Statement of changes in equity	38
Cash flow statement	40
Accounting policies	41
Notes to the financial statements	45

## Middlesea Insurance p.l.c.

### Mission Statement

To foster the development of the Maltese economy by engaging in the local and international insurance markets with a comprehensive range of services which aims at a planned growth and maximised profitability.



Sicily Head Office

# **Business Philosophy**

We make quality and reliability the driving force to uphold our professional reputation and image.

We strive to ensure this by developing the professional competence, capabilities and well-being of our staff at all levels, through a well developed career planning process.

We regard the Company as a customer driven organisation and provide a service of excellence to secure the satisfaction of our customers' needs.

We pursue innovation and maintain active systems of analysis, research and market monitoring.

We seek to improve our performance and services by continuously encouraging a positive change orientation in our team of management and staff.

### Chairman's Statement



turmoil in the local and international capital markets have adversely affected our results. Within this

scenario, the Group registered a profit after tax of Lm1.14 million (€2.73m)

for the year ended 31 December 2002. Certain recent strategic changes initiated by Middlesea, particularly the establishment of a direct presence in overseas markets, have benefited the overall results of the Group.

Non-life written premiums continued to register sound growth with the focus being on territorial spread, business mix and price adjustments. A significant growth of 30% in general business Gross Premiums Written was achieved in 2002, which resulted in a total turnover of Lm31.11 million (€74.33m). The ratio of net technical reserves (which increased to Lm31.70 million (€75.75m) to net premiums written was 127%. Shareholders' funds grew by 3.4% to Lm21.21 million (€50.68m). Total assets increased by Lm9.37 million (€22.40m) to Lm80.86 million (€193.21m). Earnings per share decreased from 11c4 to 9c1; however an increase from Lm1.64 to Lm1.70 was registered in the net asset value per 50c share.

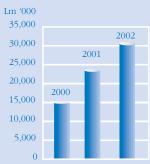
Having considered Middlesea's policy on the enhancement of the balance sheet and future sustainability, the Board is recommending the payment of a gross final dividend of 7c per share, which is equivalent to a dividend yield of 3.18% based on the closing price on Friday 11th April 2003.

millennium have proved to be one of the most difficult periods ever experienced in the history of the insurance industry. Post the September 11th event, the downturn in the world economy, global major uncertainty and political tensions have depressed the capital markets. This, coupled with the unsatisfactory technical results, had a negative impact on the financial results of most insurers and reinsurers.

The initial years of the new

2002 was a tough year also for the Middlesea Group. The negative technical result from indigenous non-life operations, particularly the motor and liability classes of business, together with the ongoing

#### Gross Premium-General Business




### Chairman's Statement

The Group's total investments amounted to Lm47.71 million (€114.00m). Equity markets suffered considerable corrections for the third year running as a result of uncertainty and a deteriorating economic outlook. The weak world economy and disappointing news from companies caused the stock markets to slump further during 2002. The write-down on certain foreign equities amounted to Lm0.25 million (€0.59m), which had a direct impact on this year's Group profits. Bond markets provided some relief with an investor flight to safety prompting positive returns for major bond indices. Similar trends were reflected in the local capital market where equity delivered a negative return but the bond market continued to hold major interest for investors, resulting in higher bond prices due to greater demand and further decline in interest rates. The disappointing performance of the local and international equities has adversely affected the Group's investment return.

Middlesea Valletta Life Assurance Company, contributed positively to the Group's result with the share of profit increasing by 101% to Lm0.25 million (€0.60m). The Gross Premiums Written fell by 14% to almost Lm19 million (€45.37m) as a result of a lower turnover on single premium policies. The Life Fund increased by 18% to Lm95.4 million (€227.96m), whilst shareholders' funds increased to Lm17.65 million (€42.17m). The benefit of this investment is reflected in the increase of the embedded value from Lm9.5 million (€22.70m) to Lm10.79 million (€25.78m). Embedded value represents the discounted value of projected future profits on secured business.

In Italy, Progress Assicurazioni S.p.A. was also a significant contributor to technical operations. The importance of this company was reflected in the year-to-year increase in premium income of 49% to Lm18.45 million (€44.08m) and its contribution of a profit, after minority interest, of Lm0.53 million (€1.28 m) to the Middlesea Group. This company continued to implement its planned strategy mainly in correcting its pricing policy and ensuring adequate reserving.

The improvement of corporate processes and overall Group efficiency continued through the rationalisation of organisational structures, in particular the outsourcing of non-technical operations to the subsidiary International Insurance Management Services Ltd. The introduction of new real time information technology is expected to assist management in focusing on customer orientation, which will contribute to Middlesea's competitiveness. Based on our



corporate philosophy, special attention continued to be given to the Group's human resource. This was being achieved through continued professional development and the introduction of an incentivised-based remuneration policy. It is time to return to simple but vital and proven principles. Consistently applied, these create true value. Correct pricing is of fundamental importance, and rates have been adjusted to reflect the new risk dimensions. The risk management of cash flow was further improved. Underpinning this is the drive to ensure adequacy of capital. In this context, the Group continues to review its planned growth. As in the past, we will continue to allocate capital resources to those areas of business that we consider most suitable for the ultimate benefit of our customers and shareholders.

New challenges continue to emerge and the introduction of a stricter statutory and regulatory regime is expected. Middlesea Group operates to high standards of ethics and corporate governance and also has a demanding programme of corporate social responsibility.

We always recognised traditional values and made them permanent keystones in corporate behaviour. Given the soaring cost to the insurance industry as a result of attritional catastrophe losses, the rising cost of court awards, the spectre of terrorism, and the dismal investment climate, it is evident that the foreseeable operational environment continues to present considerable challenges. With this in mind, it becomes imperative that the companies within the Group have to ensure the application of basic fundamentals. This will enable Middlesea to manage the level of business and achieve a balance between value creation and capital adequacy. We shall continue to be a low-cost producer, quality service provider and insurer of choice.

The unstinting efforts of management and staff cannot go

unregistered. I also thank all the directors for their invaluable contribution during this process of consolidating the Company, enabling it to emerge with renewed vigour and strategically in a stronger position thus creating the lasting value that is expected from customers and shareholders.



M. C. Grech Chairman & CEO



### Stqarrija taċ-Chairman

L-ewwel snin tal-millennju l-ġdid kienu wiehed mill-perijodi l-aktar diffiċli li l-industrija ta' l-assigurazzjoni qatt għaddiet minnhom fl-istorja tagħha. Wara l-ġrajja tal-11 ta' Settembru, it-triq għan-niżla li hadet l-ekonomija dinjija, l-inċertezza globali millakbar u tensjonijiet politiċi ddeprimew is-swieq kapitali. Dan, flimkien mar-riżultati tekniċi xejn sodisfaċenti, kellhom impatt negattiv fuq ir-riżultati finanzjarji tal-parti l-kbira ta' l-assiguraturi u riassiguraturi.

L-2002 kienet sena iebsa ghall-Middlesea Group ukoll. Ir-riżultati teknici negattivi mill-operazzjonijiet lokali ta' assigurazzjoni mhux fuq il-hajja, l-aktar fin-negozju talklassijiet tal-karozzi u responsabbiltà legali, flimkien maċ-ċaqliq kbir fisswieq lokali u internazzjonali, laqtu hażin ir-riżultati tagħna. Fil-kuntest ta' dan ix-xenarju l-Grupp irreġistra profit wara t-taxxa ta' Lm1.14 miljun (€2.73m) għas-sena li għalqet fil-31 ta' Diċembru 2002. Il-bidliet li nbdew dan l-aħħar mill-Middlesea, l-aktar it-twaqqif ta' preżenza diretta fi swieq barranin, kienu ta' benefiċċju għar-riżultati ġenerali tal-Grupp.

Primjums sottoskritti ta' assigurazzjoni mhux fuq il-hajja baqghu jirreģistraw tkabbir sod bissahha ta' ffokar fuq firxa territorjali, tahlita ta' negozju u aġġustament tal-prezzijiet. Fl-2002 intlahaq tkabbir sinifikattiv ta' 30% fi Primjums Gross Sottoskritti finnegozju ġenerali li rriżulta f′negozju totali li jammonta ghal Lm31.11 miljun (€74.33m). Il-proporzjon bejn ir-riżervi tekniċi netti (li zjiedu ghal Lm31.70 miljun (€75.75m)) u

l-primjums netti sottoskritti kien ta' 127%. Il-fondi ta' l-azzjonisti kibru bi 3.4% ghal Lm21.21 miljun (€50.68m). L-assi totali kibru bʻLm9.37 miljun (€22.40m) ghal Lm80.86 miljun (€193.21m). Il-qligh kull sehem niżel minn 11ċ4 ghal 9ċ1; iżda kienet reģistrata żjieda minn Lm1.64 ghal Lm1.70 fil-valur ta' l-assi nett ghal kull sehem ta' 50ċ.


Wara li qies il-politika tal-Middlesea dwar it-titjib tal-karta bilancjali u s-sostenibilità futura, il-Bord qed jirrikkmanda l-hlas ta' dividend finali gross ta' 7c kull sehem, li jfisser produzzjoni ta' dividend ta' 3.18% ibbażat fuq il-prezz ta' l-gheluq tan-negozju nhar il-gimgha, 11 ta' April 2003.

L-investimenti totali tal-Grupp ammontaw ghal Lm47.71 miljun (€114.00m). Is-swieq ta' l-ishma batew sewwa minn korrezzjonijiet konsiderevoli ghat-tielet sena wara l-ohra htija ta' incertezza u prospetti ekonomići li qed jiddeterjoraw. L-ekonomija dgħajfa dinjija u laħbarijiet diżappuntanti minn kumpaniji wasslu biex is-swieq ta' l-istokks ikomplu jinżlu tul 1-2002. Id-devalwazzjoni ta' ċerti ishma barranin ammontat għal Lm0.25 miljun (€0.59m) u kellha impatt dirett fuq il-Profitt tal-Grupp ghal din is-sena. Is-swieq tal-bonds taw ftit tan-nifs billi l-investituri fittxew is-sigurtà u hekk ħolqu riżultati pożittivi fil-każ ta' indicijiet ewlenin ta' bonds. Tendenzi simili kienu riflessi fis-suq kapitali lokali fejn l-ishma taw riżultat negattiv iżda s-suq tal-bonds baqa' jiġbed linteress ewlieni ta' l-investituri u hekk wassal ghal prezzijiet ta' bonds oghla minhabba domanda akbar u nżul ulterjuri fir-rata ta' mgħaxijiet.

Ir-riżultati diżappuntanti li kellhom is-swieq kapitali lokali u internazzjonali laqtu ħażin il-qligħ mill-investimenti tal-Grupp.

Il-Middlesea Valletta Life Assurance Company ikkontribwiet pożittivament ghar-riżultati tal-Grupp meta s-sehem tagħha għall-profitti tal-Grupp telgħu b´101% għal Lm0.25 miljun (€0.60m). Il-Primjums Gross Sottoskritti niżlu b´14% għal kważi Lm19 miljun (€45.37m). Il-Fond tal-ħajja kiber bi 18% għal Lm95.4 miljun (€227.96m), filwaqt li l-fondi ta' l-azzjonisti telgħu għal Lm17.65 miljun (€42.17m). Il-benefiċċju ta' dan l-investiment hu rifless fiż-żjieda tal-valur inerenti minn Lm9.5 miljun (€22.70m) għal Lm10.79 miljun (€25.78m). Il-valur inerenti jirrappreżenta l-valur skuntat ta' profitti futuri progettati minn negozju sottoskritt.

Fl-Italja, Progress Assicurazioni S.p.A. kienet ukoll kontributur sinifikanti għall-operazzjonijiuet teknici. L-importanza ta' din ilkumpanija hija riflessa fiż-żjieda minn sena ghal sena tad-dhul minn primjums ta' 49% għal Lm18.45 miljun (€44.08m) u l-kontribut tagħha ta' profitt, wara l-ħlas ta' interess minoritajru, ta' Lm0.53 miljun (€1.28m) lill-Middlesea Group. Din il-kumpanija kompliet timplimenta l-istrateģija ppjanata tagħha li tikkoreģi l-prattika talprezzijiet taghha u tiżgura riservi adegwati.



### Stqarrija taċ-Chairman

It-titjib tal-pročessi korporattivi u lefficjenza ġenerali tal-Grupp komplew bis-sahha tarrazzjonalizzazzjoni ta' l-istrutturi organizzattivi, partikolarment billi operazzjonijiet ta' natura mhux teknika ghaddew f'idejn issussidjarja International Insurance Management Services Ltd. Lintroduzzjoni ta' teknoloģija ta' linformatika *real time* hi mistennija tgħin lill-management biex jiffoka fuq orjentament lejn il-konsumatur li se jikkontribwixxi għallkompetittività tal-Middlesea. Fuq il-bażi tal-filosofija korporattiva taghna, baqghet tinghata attenzjoni spečjali lir-riżorsi umani tal-Grupp. Dan kien qed isir bis-saħħa ta' żvilupp professjonali kontinwu blintroduzzjoni ta' prattika ta' rimunerazzjoni bbażata fuq inċentivi.

Issa hu ż-żmien li nerġgħu lura għal principji vitali li ż-żmien wera kemm kienu tajbin. Meta applikati b'konsistenza, dawn joholqu valur reali. L-applikazzjoni ta' prezzijiet korretti hija ta' importanza fundamentali, u r-rati kienu aģģustati biex jirriflettu d-dimensjonijiet ģodda tar-riskju. L-immaniģģjar tar-riskju tal-likwidità kompla jittejjeb. Filbażi ta' dan hemm l-energija meħtieġa biex wieħed jiżgura kapital adegwat. F'dan il-kuntest il-Grupp jibqa' jirrevedi l-mod tat-tkabbir tieghu. Bhal fl-imghoddi, ahna se nkomplu nallokaw riżorsi kapitali lil dawk l-oqsma tan-negozju li nħossu li huma l-aktar addattati għall-benefiżżju aħħari tal-klijenti u l-azzjonisti tagħna.

Sfidi ġodda jibqgħu iqumu u hu mistenni li jiddahhal reģim statutorju u regolatorju aktar strett. IlMiddlesea Group jopera fuq livelli għolja ta' etika u governabilità korporattiva (corporate governance) u għandu wkoll programm esiżenti ta' responsabbiltà socjali korporattiva.

Aħna dejjem għarafna l-valuri tradizzjonali għamilniehom il-qofol permanenti fl-imģiba korporattiva.

Minħabba l-ispejjeż dejjem telgħin li għandha l-industrija ta' lassigurazzjoni b´riżultat ta' telfiet katastrofiċi mill-akbar, kumpens dejjem joghla mill-qrati, l-ispettru tat-terroriżmu, u l-klima depressa ta' investimenti, hu evidenti li l-

Net Asset Value per Share



ambjent li nahdmu fih li nistghu nipprevedu jibqa' jippreżenta sfidi konsiderevoli. B'dan f'mohhna, hu imperattiv li l-kumpaniji fil-Grupp jassiguraw l-applikazzjoni ta' principji fundamentali bażici. Dan jaghmilha possibbli ghall-Middlesea li timmaniġġja l-livell tannegozju u tasal ghal bilanc bejn ilholqien ta' valur u bejn kapital adegwat. Ahna nibqghu nkunu produttur bi prezzijiet baxxi, provvedituri ta' servizz ta' kwalità, u assiguratur li l-klijent jaghtih preferenza.

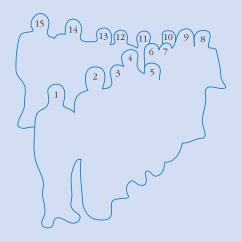
L-isforzi bla waqfien talmanagement u l-impjegati ma jistghux ma jissemmewx. Jien nirringrazzja wkoll lid-diretturi kollha ghall-kontribut mill-aktar siewi taghhom tul dan il-process ta' konsolidament tal-kumpanija u li wassluha biex tohrog b'sahha mģedda u strategikament f´qaghda aktar soda halli tkun tista' tohloq il-valur dejjiemi li jistennew minnha l-klijenti u l-azzjonisti.



M. C. Grech Chairman & CEO

## Board of Directors





- Dr jur M. Sparberg
   Mr J. F. X. Zahra
   Mr M. C. Grech
   Mr L. Grech

- 5 Mr ISpiteri

- 6 Mr ACorsi 7 Dr JCGrech
- 8 Mr D. Sugranyes Bickel 9 Dr E. Caruana Demajo
- 10 Mr H. Attard Montalto
- 11 Mr P. Borg 12 Mr F. Xerri de Caro
- 13 Mr G. Bonnici
- 14 Mr G. Debono Grech 15 Mr M. Grima

#### Mr M. C. Grech - Group Chairman

Formerly: Managing Director of the Mediterranean Insurance Brokers Group, Director on the Board of Mediterranean Survey Bureau, Governor of the Malta International Business Authority and Chairman of the Malta Green Card Bureau, Governor on the Board of the Malta Financial Services Centre, President of the Malta Insurance Association.

At present: President of Progress Assicurazioni S.p.A., Deputy Chairman and CEO of Middlesea Valletta Life Assurance Co. Ltd., Governor on the Board of the Malta Arbitration Centre and Malta College of Arts, Science and Technology, Chairman of Growth Investments Ltd., Chairman and CEO of International Insurance Management Services Ltd., and Euroglobe Ltd., Director of Malta International Insurance Training Centre, member of the Protection & Compensation Fund committee, Director of Midi p.l.c. and Plaza Centres p.l.c., Life Vice President -Chartered Insurance Institute U.K.

Mr J. F. X. Zahra. B.A. (Hons.) Econ., M.A. (Econ.), MCIM, M.M.R.S. - Deputy Chairman. Formerly: Head of Research of the Malta Development Corporation, visiting lecturer at the University of Malta, Secretary to the UNIDO National Committee (Malta), member on the boards of the Central Bank of Malta and the Malta Development Corporation, President of the Financial Services Trade Section and Council member of the Malta Chamber of Commerce. Presently: Chairman of the Bank of Valletta Group plc, Chairman of Middlesea Valletta Life Assurance Co. Ltd. Chairman of BOV Stockbrokers Ltd, and Chairman of Valletta Fund Management Ltd; Deputy Chairman of Middlesea Insurance plc. Director of Progress Assicurazione SpA and director of Euroglobe Co Ltd; Managing Director of Market Intelligence Services Company Limited and MISCO International Ltd. Visiting lecturer in Managerial Economics at the Universita` degli Studi di Messina, President of the Malta Council for Maltese Culture and the Arts and a member of the Committee of Guarantee for Maltese Heritage and Culture.

#### Mr H. Attard Montalto

Formerly: Director of Freeport Terminal (Malta) Ltd., Malta Development Corporation and Mid-Med Bank p.l.c. At present: Director on various boards and Financial Controller.

#### Mr G. Bonnici

Formerly: Managing Director of Galdes & Mamo Ltd., Managing Director of Hayes Insurance Agency Ltd., Chairman of the Board of Management of The Union Club. At present: Director and Chairman of Bonnici Insurance Agency Ltd. Also holds directorship of various other subsidiary and/or associated companies.

#### Mr P. Borg

At present: Managing Director of Bortex Clothing Ind. Co. Ltd.

#### Dr E. Caruana Demaio LL.D.

At present: An advocate in civil and commercial practice.

Mr D. Sugranyes Bickel ("Licence en Sciences Economiques et Sociales" Formerly: Secretary General, International Christian Union of Business Executives -UNIAPAC (Brussels). Managing positions in Corporacion Mapfre, Mapfre Re, Mapfre Caucion y Credito.

At present: Chairman and Chief Executive of Corporacion Mapfre. Member of the Board and Executive Committee of Mapfre Mutualidad (Group Parent Company), Director of Progress Assicurazioni S.p.A.

#### Dr J. C. Grech M.A.(Econ.) Dip.I.C.E.I. (A'dam), Ph.D. (Geneva), F.C.I.B., M.B.I.M., F.M.I.M.

Formerly: Chairman of the Malta External Trade Corporation, Deputy Chairman of the Malta Development Corporation, Director on the board of the Malta Freeport Corporation, Chairman of Bank of Valletta Group of Companies, Chairman of Middlesea Valletta Life Assurance Co. Ltd., Founding President of the Maltese Australian Chamber of Commerce, Founding President of the Mediterranean Bank Network.

At present: Chairman of the Malta Tourism Authority, Member of the Advisory Board of the Mediterranean Academy of Diplomatic Studies, Chairman & Managing Director of EMCS Ltd., Chairman Unipol Insurance Services Limited, Chairman International Advisory Board of FIMBANK. Holds directorships on various other company boards. Dr Grech is also visiting professor at the University of Malta.

#### Mr L. Grech MA (Oxon)

Formerly: Chief Executive and /or Director on various Air Malta subsidiaries and Associated Companies.

Presently: Chairman of the Air Malta Group of Companies, Chairman of Air Supplies and Catering Co Ltd, Hal Ferh Holidays Co Ltd, Selmun Palace Hotel Co Ltd, Tigne Development Co Ltd, Sterling Travel and Tourism Co Ltd, Holiday Malta Co Ltd, Accor-Air Malta Co Ltd and several associated companies. He is also a Director on the Board of Medavia Co Ltd, Dragonara Casino Ltd and Flight Catering Co Ltd and a number of other private company boards.

### Mr M. Grima Dip. M.S., M.B.A. (Henley),

M.I.M., M.C.M.I.
Formerly: Trustee member of the BOV Employees Foundation, Director of Bank of Valletta p.l.c.

At present: Executive Head Bancassurance, Bank of Valletta p.l.c., Director of Middlesea Valletta Life Assurance Company Limited.

#### Dr jur. M. Sparberg

At present: Senior Executive Manager of Munich Re Insurance Company, Munich. Responsible for Malta, Italy, France, Belgium and Luxembourg for all classes (property, casualty, marine) of reinsurance business. Vice President of Munich Re,

### Mr G. Debono Grech L.P. F.I.S.M.M. (Luton), B.A. (Leg), Mag.Jur. (Int. Law) Dip. Trib.Eccl.Melita

Formerly: Director of Malta Drydocks, Malta International Transport, Tug Malta, Smithtug Valletta. Served for 18 years as G.W.U. representative for the Security Department.

At present: Member of the Board of Appeal for promotion at Maltacom, member of the disciplinary Board at Maltacom, Legal Procurator.

#### Mr L. Spiteri MA (Oxon)

Formerly: Member of Parliament, Co-Chairman, Malta-EU Joint Parliamentary Committee; Minister of Finance, Minister of Trade & Economic Development; Chairman, Public Accounts Committee; Deputy Governor and Chairman of the Board of Directors, Central Bank of Malta; Research Officer, Malta Chamber of Commerce; Head of Publications Union Press, Editor Malta News, Deputy Editor It-Torca; Chairman, University Selection Board; Member, Malta Broadcasting Authority.

At present: Financial Consultant, Bortex Group, Roosendaal Hotels Limited; Director, Bortex Clothing Industry Co. Ltd. VBIE Ltd.; Miracle Foods Ltd, Pinto Cold Stores Ltd, Medavia Ltd, Zerniq Ltd, Zone Ltd, Columnist, The Sunday Times and the Times of Malta.

#### Mr F. Xerri de Caro, ACIB

Formerly: Chairman and Director of Lohombus Corporation, Chairman of the Malta Bankers' Association, Director on the Board of Bank of Valletta International Limited, Director on the Board of Investment Finance Bank Limited, Director on the Board of Valletta Investment Bank Limited, Chief Officer, Credit Management and Retail Business at Bank of Valletta plc, Director on the Board of Middlesea Valletta Life Assurance Company Limited. At present: Chairman Human Resources and Support Services at Malta Tourism Authority, Director on the Board of Valletta Fund Management Limited.


#### Mr A. Corsi.

Formerly: Actuary in the Life Department - Assicurazioni Generali Head Office and subsidiaries.

At present: Executive Officer at Assicurazioni Generali Head Office.

# Management





- 1 Rag. G. Ficara
- 2 Mr K. Mallia Milanes
- 3 Ms M. Formosa
- 4 Mr S. Camilleri
- 5 Mr S. Gauci
- 6 Ms SSciriha
- 7 Mr JMRizzo
- 8 Mr B. Fenech 9 Ms A. M. Tabone
- 10 Mr E. M. Borg 11 Mr D. G. Curmi
- 12 Mr J. Avellino
- 13 Ms E. Carbonaro
- 14 Mr P. Muscat
- 15 Mr M. Camilleri
- 16 Sig. ra N. Ciotta









#### Mr Joseph M. Rizzo

ACII, AIMIS, AMIAP, Chartered Insurer

- General Manager

#### Mr Simon Camilleri

ACII, Chartered Insurer - Assistant General Manager

# Mr Joseph Avellino

ACII, Chartered Insurer - Assistant General Manager

#### Mr Keith Mallia Milanes

ACII, Chartered Insurer - Assistant General Manager

#### Ms Sandra Sciriha

- Executive Consultant

#### Mr Patrick Muscat

ACII, Chartered Insurer - Assistant General Manager Mr David G. Curmi

ACII, Chartered Insurer - General Manager

#### Mr Mark Camilleri

FCII, DMU (AMS), Chartered Insurer

- Assistant General Manager

#### Ms Denise Bezzina

ACII

- Senior Executive Manager

#### Mr Vince Ellul

- Senior Executive Manager

#### Mr Victor Farrugia

FCII, BSc, MA (Fin. Serv.)

- Senior Executive Manager

Ms Anne Marie Tabone

BA (Hons) Accty, FIA, CPA - General Manager

Ms Marzena Formosa

MA (Econ) MA (Fin. Serv.) - Assistant General Manager

#### Ms Elizabeth Carbonaro

FCCA, MIA, CPAA

- Assistant General Manager

#### Mr Bernard Fenech

MIMIS, MIAP

- Assistant General Manager

#### Mr Evander M. Borg

FCII, MBA, FRSA

- Senior Executive Manager

#### Mr James Mallia

B. Comm., BA (Hons) Accty, FIA, CPA

- Senior Executive Manager

#### Mr Peter Spiteri

FCII

- Senior Executive Manager

#### Ms Ana Cristina **Zammit Munro**

BA (Hons) Mgmt, MBA

- Senior Executive Manager

#### Mr Stephen Gauci

- Direttore generale

#### Sig. ra Nunzia Ciotta

- Dirigente

#### Rag. Giovanni Ficara

- Dirigente

#### Dott. Claudio Lesca

- Dirigente

### **Business Review**



### Middlesea Insurance p.l.c.

Middlesea Insurance p.l.c. (Middlesea) is the holding company of the Group and during 2002 continued to develop its core operations of underwriting general insurance and group life business. As the holding company, Middlesea invests, through the redistribution of profits generated by its subsidiary and associated companies, a high proportion of its investment portfolio in Group companies and, as at the end of 2002, 37% of its investment portfolio was invested in Group companies.

The Company's operational performance was adversely affected by its unsatisfactory domestic underwriting results, especially in the motor sector, as well as increased reinsurance costs and poor investment returns caused by the global economic downturn. The increased worldwide threat of terrorism and restricted conditions applied by the international reinsurance market necessitated a review of the company's original policy coverages and, where appropriate, the imposition of protective clauses aimed at containing the company's exposure to such contingency where applied.

Middlesea recorded a profit after taxation of Lm1.14m (€2.73m) for the year ended 31 December 2002, a reduction of Lm0.28m (€0.68m)

over the previous year. The Company incurred a net underwriting loss of Lm0.30m (€0.73m) compared with a net underwriting profit of Lm0.32m (€0.77m) in 2001. The Company's net investment income, including its share of the pre-tax profit of Group undertakings and participating interests, fell to Lm1.67m (€3.98m), a 12% reduction over the previous year's corresponding figure. Poor investment returns from international markets were partially mitigated by an increase in the company's share of profits from its subsidiary and associated companies which overall contributed Lm0.97m (€2.31m) before tax towards Middlesea's total investment income compared with Lm0.34m (€0.80m) the year before.

#### **General Insurance**

Middlesea's strategy over the last year was to consolidate its position locally in terms of its distribution network. The Company has always seen the close monitoring of its underwriting results as crucially important to its operational success and continued to pay particular attention to this aspect of its business including scrutinising the performance of its agency network. As a consequence, during 2002 Middlesea terminated three agency

agreements. In addition to writing business through its own Head Office in Floriana, the Company continued to source business through a network of eleven local agents and one foreign agent.

Gross premiums written by Middlesea reached a level of Lm12.52m (€29.92m) in 2002 representing an increase of 8% over the previous year's corresponding figure of Lm11.62m (€27.76m). The Company's domestic operations contributed 89% of total written premiums whereas its Gibraltar Branch generated the remainder. Whilst the Company's Head Office contribution continued, in percentage terms, to be consistent with that of 2001, premiums generated through local agents fell by 2% whilst volumes written by its Gibraltar Branch increased by 2%. Motor business remains the principal class contributing 52% of total premiums written, followed by fire and health which contributed 17% and 9% respectively. Notwithstanding the company's increased premium volumes, its mix of business largely remained consistent with that of the previous year, with all categories, except for marine and engineering, having registered some growth.

The Company's net underwriting result, before the effect of the

equalisation reserve, was a loss of Lm0.38m (€0.90m) against a profit for the preceding year of Lm0.47m (€1.12m). Whilst technical performance improved in the marine cargo and engineering classes, all other categories of business experienced some deterioration. Technical losses were registered in the motor and liability sectors, the Company's motor account having suffered an especially adverse result. The main causes were increases in claims frequency and claims costs as well as higher court awards for bodily injuries. Remedial measures aimed at improving the company's performance in this sector of its portfolio have already been introduced and will continue to be reinforced

Net technical provisions, including those of the Gibraltar Branch, at the end of 2002 were Lm9.39m (€22.43m), an increase of Lm1.89m (€4.53m) over 2001. This movement was attributable to a number of factors including increased unearned premium provisions arising from the Company's growth, an increase in gross claims reserves and the overall decrease in reinsurers' share of the Company's technical provisions largely caused by the discontinuation of a significant reinsurance contract.

Written premium income from Middlesea's Gibraltar Branch amounted to Lm1.38m (€3.30m) in 2002, an increase of 22% over the preceding year's figure of Lm1.13m (€2.70m). All categories of business contributed to the Branch's growth and, with the exception of fire

which was impacted by high reinsurance costs, all classes made net underwriting profits. This produced a net underwriting result of Lm0.15m (€0.35m) as compared with Lm0.09m (€0.21m) in 2001.

#### **Group Life**

As a composite insurer, the Company continues to provide group life insurance to its clients and this business generated gross premiums of Lm0.61m (€1.46m) in 2002 corresponding to a 26% increase over 2001 levels. Claims experience was in line with the previous year. Group life resulted in an increased contribution of Lm0.09m (€0.22m) being made to Middlesea's 2002 profit and loss account compared with the corresponding figure of Lm0.04m (€0.09m) for 2001.

#### International Reinsurance

As at the end of the year 2002 the result from Middlesea's discontinued International Reinsurance operations was a breakeven position. This took account of savings made from outstanding losses settled either without any payment or for amounts lower than reserved values and also includes the effect of new claim notifications as well as an additional provision for expenditure. Premium adjustments totalled Lm0.14m (€0.34m) whilst paid claims totalled Lm1.59m (€3.81m) of which Lm0.64m (€1.53m) were recovered from reinsurers. Gross outstanding losses reduced by Lm1.80m (€4.30m) whilst Lm0.26m (€0.62m) was released from pipeline claims provisions leaving total incurred

losses after reinsurance of Lm0.06m (€0.15m). Net technical provisions carried forward as at the end of 2002 were Lm1.78m (€4.26m) compared with Lm2.86m (€6.84m) the previous year.



J.M. Rizzo General Manager

### **Business Review**



Middlesea Valletta Life Assurance Co. Ltd. (MSV) is the specialist life insurer within the Middlesea Group. The Company, which was established in September 1994, transacts individual life insurance business and financial services. In 1997 MSV set up a subsidiary, Growth Investments Limited (Growth) whose main activity is the distribution of Fidelity Investment Funds in Malta. In addition, Growth was also granted a license to act as a Financial Intermediary on the Malta Stock Exchange. With a market share of some 56%, MSV is the leading company in the Maltese life assurance market for life assurance and related products.

During 2002, MSV continued to strengthen its financial position and again made a positive contribution to the results of the Group.

Whilst gross written premiums decreased by 14% from Lm22.12m (€52.85m) in 2001 to Lm19m (€45.40m) in 2002, this was largely attributable to the Company ceasing to market its Single Premium Plan during the first half of the year pending the launch of the new MSV Single Premium Plan in the second half of the year. Funds invested by MSV and Growth at 31 December 2002 amounted to Lm95.61m (€228.46m) compared with

Lm80.12m (€191.44m) in 2001, an increase of 19%. The value of the life fund increased by 18% from Lm80.84m (€193.17m) to Lm95.40m (€227.95m) whilst total assets grew by 17% from Lm98.43m (€235.21m) to Lm115.38m (€275.69m). The value of in-force business also increased over the period from Lm9.50m (€22.70m) to Lm10.79m (€25.78m). The value of in-force business reflects the discounted value of projected future transfers to shareholders arising from policies in force at the end of the year after providing for taxation.

Investment income, after taking into account unrealised losses on investments on both the local and international capital markets of Lm3.12m (€7.47m), was Lm1.23m (€2.94m), a significant improvement over the negative investment return registered during the previous year of Lm0.29m. (€0.70m).

Gross claims incurred increased from Lm1.51m (€3.62m) in 2001 to Lm2.56m (€6.12m) in 2002, whilst the net claims incurred, after recoveries from reinsurance, increased from Lm1.44m (€3.44m) in 2001 to Lm2.20m (€5.25m) in 2002. Claims incurred include maturities, surrenders and death claims.

Acquisition costs, representing the

expenses incurred by the Company in acquiring its business, reduced by 20% from Lm1.97m (€4.71m) in 2001 to Lm1.58m (€3.79m). Administrative expenses increased by 15% from Lm0.80m (€ 1.90m) in 2001 to Lm0.91m (€ 2.19m) in 2002. This increase was largely attributable to the Company's continuing investment in IT systems aimed at improving the efficiency of its operations.

The Company produced a profit after taxation for the year of Lm0.49m (€1.17m). This amount compares favourably with the corresponding profit of Lm0.30m (€0.72m) generated in 2001. The Group's share of the profits of MSV for 2002 grew to Lm0.25m (€0.60m) compared with Lm0.12m (€0.30m) the previous year. Shareholders funds increased by 11% from Lm15.91m (€38.03m) in 2001 to Lm17.65m (€42.18m) in 2002 whilst earnings per share increased from 5c6 to 7c8.

The Company has an extensive range of products to suit its clients' needs encompassing pure life assurance protection plans to savings and unit-linked investment and retirement plans. The MSV Comprehensive Flexi Plan remains the flagship product of the Company. This regular premium with profits plan remains a popular

medium for family savings whilst also providing valuable life insurance protection.

The Company's Board of Directors approved a resolution whereby the reversionary bonus declared on the Comprehensive Life Policy and on the Comprehensive Flexi Plan as at 31 December 2002 was 3.75% on the policy account whilst on the 'Old Series' Endowment and Whole of Life policies, a reversionary bonus of 2.10% of the basic sum assured plus bonuses was declared.

Although no terminal bonus was declared for policies on claims arising out of death or maturity during 2002, any terminal bonus declared on the Company's "Old Series" policies accumulated over prior years, will remain payable on any such claims occurring in 2003. Furthermore, the company's Board also approved a reversionary bonus of 3.50% on those Secure Growth policies that were part of the portfolio of business transferred from Assicurazioni Generali S.p.A. to the company during 2000. It was necessary, in determining the amount of bonus to be declared in 2002, for the Board to take into consideration the impact which the unrealised investment losses had on the life fund of MSV.

MSV is totally committed, by continuously reviewing and improving its current product range and by introducing new and innovative products, to providing an efficient service to both its existing and potential policyholders and highly values its relationship with its clients. Having established its pre-eminent position in its domestic market, the Company will continue to provide its customers, whether policyholders or intermediaries, with products and service of a consistently high standard not only in terms of quality but also performance and price.

D.G. Curmi General Manager

### **Business Review**



#### International Insurance Management Services Ltd.

a member of the Middlesea Group

International Insurance Management Services Limited (IIMS) which forms part of the Group as a whollyowned subsidiary of Middlesea, continues to provide insurance management services to local and international clients. As well as the active management of captive Companies within the Maltese jurisdiction, IIMS also provides facilities for the initial formation of such concerns. To supplement its operations in the risk and captive management field, IIMS extended its activities during 2002 by becoming the service provider for the Group's insurance entities. Accordingly, with effect from the 1st January 2002, the employment contracts of all employees within the holding Company's service departments were transferred to IIMS. This process, together with management agreements entered into between the various Group Companies, enabled each operating Company to concentrate on their individual business strategies rather than being unduly encumbered by service and administration issues.

IIMS seeks to provide its clients, whether Group or third party companies, with an efficient management and back office operation. The Company's specialist departments include accounts, finance and investments, management information systems, marketing, product development, administration, human resources, reinsurance and ancillary services. Furthermore, during the last quarter of 2002, with the aim of further enhancing the range of facilities available to its clients, IIMS also set up a compliance and company secretariat office.

The 2002 financial year was the first complete year of IIMS's operations with its full staffing complement and enhanced Group role. During 2002, the total turnover of IIMS reached Lm 0.67m (€1.60m) and the company contributed a net profit after tax of Lm0.23m (€0.54m) to the Group's result. This net profit was retained within the company's balance sheet and, therefore, significantly strengthened its financial position.

IIMS looks forward to continuing to supply current and prospective clients with cost effective, confidential and commercially competitive services in the field of insurance and reinsurance management and will continue to enhance the breadth and depth of facilities it is able to offer. In this respect, the firm establishment of Malta within the global arena as an attractive and advantageous captive location will undoubtedly help IIMS to enlarge further its international client base.

A.M. Tabone General Manager

### **Business Review**



The 2002 year saw the completion of Progress's second full year of operations as part of Middlesea Group. It also witnessed a substantial growth in the company's premium volumes as well as a significant increase in profitability.

The company was successful, as a key component to its development strategy, in substantially expanding its agency network during 2002 having increased its business sources from 77 to 92 as at the end of 2002. In this regard, in accordance with Progress's objectives of further improving its territorial spread, an increased proportion of the company's agents, now representing 61% of the total, are based on the Italian mainland. To help further develop its agency network, the company finalized, in the latter part of the year, an agreement with an Italian bank. This places at Progress's disposal an additional distribution channel and is aimed at facilitating the reciprocal introduction of quality agents, each partner being free to select those intermediaries which best suit their longer term goals.

Written premium income during 2002 increased by 49% over the preceding year to Lm 18.45m (€44.09m). This growth was attributable to two factors. On the one hand, the number of new

policies issued by the company during the year increased by 38% over corresponding 2001 volumes and, on the other hand, due to rating improvements implemented by the company during 2002, the average premium generated by each insurance policy rose by 6%. In this respect, the company sees the maintenance of adequate pricing levels as paramount to achieving its profitability objectives. This is especially the case in the important motor category, a class which not only comprises a substantial portion of the company's turnover but which, largely as a result of a relentless increase in court awards, is also subject to sustained claims inflation. So that timely price adjustments may be implemented reflecting the experience of each sector of the account, Progress has put in place a system for monitoring key performance indicators and, during 2002, its motor premiums were raised twice during the year, once in February and again in July. Similarly, rate increases were also applied to the fire and theft sections of the company's household policy. In order to enhance further its range of policies especially in the nonmotor classes, the company introduced a number of new products in the personal accident and fire classes. Of notable importance in the fire class was a new restauranteurs' policy. This

new insurance, together with the previously launched hoteliers' policy, will help the company target the tourist industry, an important segment of the economy for the regions within which Progress operates.

Whilst, in monetary terms, gross claims incurred increased over 2001 by 33% and totalled Lm14.34m (€34.28m) for the year, the company's loss ratio reduced by 16 percentage points. This was mainly due to a 0.4 percentage points reduction in claims frequency. The company continued to apply its new reserving criteria consistently throughout the year and, encouragingly, the net run-off of its loss reserves was satisfactory. It should be noted that all upwards revisions of reserves in respect of business written prior to Middlesea's involvement are covered by the comprehensive indemnity provided by the company's previous shareholders. All of Progress's claims are handled by its own employees from offices located in Palermo, Catania, Naples and, more recently, Sassari. The company's claims handling procedures were the subject of close management scrutiny during 2002. This was aimed at further enhancing the company's management of each claim whilst also achieving a containment of its costs. In addition

to the opening of a new claims settlement office in Sassari, staff numbers were increased in Naples, the company's network of motor engineers was strengthened and greater use is being made of computerised systems. Consideration was also given to opening further claims settlement offices and an additional location has been identified. The company also concluded an agreement with a service company for its representation in respect of third party claims arising out of compulsory motor insurance in other EU countries and non-EU signatories to the green card agreement. Consequently, the company is now represented by a single specialist organisation in all such countries. This should lead to greater efficiency in the handling and settlement of the company's non-domestic claims.

In order to service the increased volumes of business generated by its expanded agency network, it was necessary for Progress to increase its staff complement but, in order to contain its staffing needs, management service agreements were also effected, primarily with Group companies. The company's management expense ratio fell from 7.7% of premium income to 7.3%. Progress places a high level of importance on the training and development of its personnel and believes its investment in these fields was a major contributor to its improved operational performance in 2002.

Investment income increased by 156% and amounted to Lm0.77m (€1.83m). The company's investment performance was significantly affected by unrealised losses resulting from prevailing market conditions in both 2000 and in 2001 which, in line with Italian regulations, were taken to profit and loss. However, the company's investment return in 2002 was favourably affected by realised investment gains, which neutralised its unrealised losses for the year. The company's total assets increased by 33% during 2002 reaching a level of Lm36.06m (€86.16m) at the end of the year.

Progress's contribution to the Group's profit before taxation but after taking into account adjustments to conform with the Group's accounting policies and minority interests amounted to Lm0.53m (€1.28m), a satisfactory improvement over the previous year's results of Lm0.13m (€0.32m).

Following Progress's satisfactory 2002 performance, the company is continuing its strategy of consolidating its existing portfolio and, to improve further the balance of its account, is concentrating on developing its non-motor lines of business. This is being achieved through incentive schemes and other tools aimed at producing targeted business volumes.

General Manager

### Head Office, Branches & Agencies

#### HEAD OFFICE

Middlesea House Floriana VLT 16 Tel: 00356 21 24 62 62 Fax: 00356 21 24 81 95 e-mail: middlesea@middlesea.com

website: www.middlesea.com

#### CLAIMS & HEALTH DEPARTMENTS

41, Market Street Floriana VLT 16 Tel: 00356 21 24 62 62 Fax: 00356 21 24 81 95

#### GIBRALTAR BRANCH

Suite 1A, Tisa House 143 Main Street Gibraltar Tel: 00350 76434

Fax: 00350 76741

#### LOCAL AGENCIES

#### ALLCARE INSURANCE AGENCY LIMITED

University Roundabout Msida MSD 04 Tel: 21 33 00 11 Fax: 21 34 79 47 e-mail: info@allcare.com.mt

#### AGENCY LIMITED

BONNICI INSURANCE

222, The Strand Gzira GZR 03 Tel: 21 33 91 10 Fax: 21 31 03 90

e-mail: info@bonniciinsurance.com

#### CONTIGEN INSURANCE AGENCY LIMITED

164 Melita Street Valletta VLT 10 Tel: 21 24 47 59 Fax: 21 24 68 60

e-mail: sanpaolo@kemmunet.net.mt

### ENGLAND INSURANCE

#### AGENCY LIMITED

190, 1st Floor, Marina Street Pieta MSD 08 Tel: 21 25 10 15 Fax: 21 24 45 07

e-mail: info@englandins.com.mt

#### FENICI INSURANCE AGENCY LIMITED

One Veronica Court G. Cali Street Ta' Xbiex MSD 14 Tel: 21 33 64 74 Fax: 21 34 23 83 e-mail:info@fenici.com.mt

#### FORTRESS INSURANCE AGENCY LIMITED

3A, Rue D'Argens Msida MSD 05 Tel: 21 31 00 62 Fax: 21 33 08 34 e-mail: fia@waldonet.net.mt

#### LAFERLA INSURANCE AGENCY LIMITED

(agents for Marine and Health Insurance) Vincenti Buildings Strait Street Valletta CMR 01 Tel: 21 22 44 05 Fax: 21 24 08 11 e-mail: info.lis@laferla.com.mt

#### MELITA INSURANCE AGENCY LIMITED

56/3, Transcontinental House

Zachary Street Valletta VLT 04 Tel: 21 24 72 61 Fax: 21 24 6531

e-mail: melitains@nextgen.net.mt

### UNIPOL INSURANCE

#### AGENCY LIMITED

57 Market Street Floriana VLT 15 Tel: 21 23 63 63 Fax: 21 24 19 54

e-mail: unipol@unipol2000.com

#### UNTOURS INSURANCE AGENTS LIMITED

(agents for Non-Motor Insurance)

South Street Valletta VLT 11 Tel: 21 23 16 19 Fax: 21 24 35 30

e-mail: untours@waldonet.net.mt

#### OVERSEAS AGENT

#### MASCARENHAS INSURANCE AND FINANCE LIMITED

Suite 1A, Tisa House 143 Main Street Gibraltar

Tel: 00350 76434 Fax: 00350 76741 e-mail: masbro@gibnet.gi

# **Group Financial Highlights**

	2002		2001	
	EURO'000	US\$'000	EURO'000	US\$'000
Cooss manipums remittant				
Gross premiums written: General Business	74.331	77.830	56.975	59.657
Life Business	1.455	1,523	1.154	1,208
Enc 2 domest	2,200	2,020	1,101	1,200
Total gross premiums	75,786	79,353	58,129	60,866
Group investment income	5,252	5,499	5,885	6,162
Profit before taxation after minority interest	1,480	1,550	3,029	3,172
Gross Dividend	2,091	2,189	2,091	2,189
Net Dividend	1,359	1,423	1,359	1,423
Gross Dividend per Lm0.50 share	0.17	0.18	0.17	0.18
Share Capital	14,934	15,638	14,934	15,638
Technical reserves:				
General Business	75,770	79,337	56,123	58,765
Life Business	459	480	361	378
Shareholders' Funds	50,683	53,070	49,001	51,308
Net Asset value per Lm0.50 share	4.06	4.25	3.92	4.10
Total number of ordinary shares in issue	12,500,000	12,500,000	12,500,000	12,500,000

All figures have been translated at the rate of exchange ruling at  $31\ \text{December}\ 2002$ 

	2002 Lm	2001 Lm	2000 Lm
Gross premiums written			
- General Business	31,107,289	23,843,779	15,110,345
- Life Business	608,809	482,979	442,417
General Busines technical results	864,179	754,665	55,876
Life business net results	89,314	38,319	(48,686)
Investment return - non-life	2,160,698	2,426,011	2,396,160
Investment return - life	37,310	37,462	26,509
Profit before tax after minority interests	619,393	1,267,747	617,742
Profit attributable to shareholders	1,140,463	1,423,322	756,059
Dividend proposed (gross)	875,000	875,000	850,000
Earnings per share	9.1c	11.4c	6.0c
Net asset value per share	1.70	1.64	1.67

### **Professional Services**

The Company, in addition to its regular staff complement, as at 31 December 2002 utilised the professional services of various individuals and institutions.

#### **Legal Advisors**

Adrian Borg Cardona LLM (Lond.) LLD Richard Camilleri LLM (Lond.) LLD Joseph Borg Bartolo ACII, LLD

#### **Auditors**

PricewaterhouseCoopers

#### **Actuaries**

Watson Wyatt Worldwide

#### **Bankers**

Bank of Valletta p.l.c. Lombard Bank (Malta) Limited HSBC Bank p.l.c. National Westminster Bank SG Hambros Bank & Trust (Gibraltar) Limited

#### **Investment Managers**

Merill Lynch Investment Managers Limited

#### **Investment Committee**

M.C. Grech (Chairman)

L. Grech MA (Oxon)

R. Borg BA (Hons), MA, LL.D

J.F.X. Zahra BA (Hons) Econ, MA (Econ) MCIM

J. M. Rizzo ACII, AIMIS, AMIAP

F. Xerri de Caro, ACIB

D. G. Curmi ACII

E Ellul BA (Hons) Econ, Dip Pol Econ

M. Formosa MA (Econ), MA (Financial Services)

S. Gauci ACII

L. Lubelli, MSc

#### **Investment Consultant**

Zerniq Ltd

#### **Sponsoring Stockbrokers**

Bank of Valletta Stockbrokers Limited

# **Share Register Information**

#### Share Register information pursuant to the Malta Stock Exchange Bye-Laws

#### Directors' interest in the share capital of the Company as at 31 December 2002

H. Attard Montalto	72 shares
G. Bonnici	3,255 shares
Dr. E. Caruana Demajo	14 shares
G.Debono Grech	6,032 shares
Dr. J.C. Grech	5,108 shares
L. Grech	1,250 shares
M.C. Grech	2,725 shares
F. Spiteri	1,525 shares
F. Xerri de Caro	29 shares
J.F.X. Zahra	165 shares

#### Shareholders holding 5% or more of the equity share capital as at 28 February 2003

% ho	olding
HSBC Bank Malta plc as subcustodian for BNY	
as custodian for Mapfre Inversion Terceros	5.89%
Air Malta p.l.c.	7.00%
Munchener Ruckversicherungs Gesellschaft 12	2.73%
Government of Malta – Consolidated Fund 15	5.77%
Bank of Valletta p.l.c.	1.65%

#### **Shareholding Details**

As at 28 February 2003, Middlesea Insurance p.l.c.'s Issued Share Capital was held by 4,712 shareholders. The Issued Share Capital consist of one class of ordinary shares with equal voting rights.

#### Distribution of shareholders as at 28 February 2003 analysed by range:

Range of Shareholding	No. of shareholders	Shares
1 - 500	3,464	467,950
501 – 1000	538	389,448
1001 – 5000	653	1,280,133
5001 & over	57	10,362,469

Company Secretary and Registered Office:

Evander M. Borg FCII, FRSA, MBA Middle Sea House Floriana VLT 16 Malta.

Tel: (00356) 21 24 62 62

### **Directors' Report**

The directors present their report and the audited financial statements for the year ended  $31\ \mathrm{December}\ 2002.$ 

**Principal activities** 

The principal activities of the Group consist of the business of insurance, including long term business.

#### **Review of the business**

The Group registered a profit before taxation and minority interests of Lm1,265,113 as compared to Lm1,407,314 in 2001. General of Lm1,265,113 as compared to Lm1,407,314 in 2001. General insurance annual business continues to report favourable results and generated a profit of Lm853,941 during 2002 (2001: Lm999,261). The Group's operation in Italy was the major contributor to this year's performance. Long term business operations, principally carried out through a participating interest, improved over the previous year and registered a profit of Lm340,157 (2001: Lm162,950). International reinsurance business, which the Group ceased to write in November 2000, continued to run-off in line with overall expectations, and the impact of this business on 2002 results was neeligible.

The Group's profit for the year amounted to Lm1,140,463 (2001: Lm1,423,322), after accounting for minority interests in the Italian subsidiary. The directors expect that the present level of activity will be sustained for the foreseeable future.

#### Results and dividends

The consolidated profit and loss account is set out on page 35. The directors recommend the payment of a net dividend of Lm568,750 (2001 – Lm568,750) equivalent to a gross dividend of 7.0 cents per share (2001 – 7.0 cents).

#### **Directors**

The directors of the Company who held office during the year were:

M.C. Grech - Chairman and C.E.O., J.F.X. Zahra B.A. (Hons.) Econ., M.A. (Econ.), M.C.I.M., M.M.R.S. - Deputy Chairman, H. Attard Montalto, G. Bonnici - appointed 22 June 2002, P. Borg, E. Caruana Demajo Ll.D., A. Corsi (Degree in Statistics and Actuarial Services, Associate of the Italian Society of Actuaries "Ordine Nazionale degli Attuari") - appointed 8 April 2002, G. Debono Grech Pl., FIMSM, B.A. Leg & Hum. St., M. Jur. - appointed 22 June 2002, J.C. Grech B.A. (Hons.) Econ., M.A. (Econ.), Dip. ICEI (A'dam), PhD (Geneva), F.C.I.B., M.B.I.M., F.M.I.M., L. Grech M.A. (Oxon), M. Grima Dip. M.S., M.B.A. (Henley), M.I.M., M. Sparberg Dr Jur - appointed 25 February 2002, L. Spiteri M.A. (Oxon), D. Sugranyes Bickel ("License en Sciences Economiques of Sociates") - appointed 22 June 2002, F. Xerri De Caro A.C.I.B., G. Daboni - resigned 31 January 2002, E.P. Delia B.A. (Hons.) Econ., M.A., M. Litt (Oxon) - resigned 22 June 2002, R.R. Franke - resigned 25 February 2002, F. Spiteri - resigned 22 June 2002.

In accordance with the Articles of Association of the Company, all directors retire from office at the Annual General Meeting and are eligible for re-election or re-appointment. Those members who either separately or in aggregate hold not less than 7% of the total voting rights have the right to appoint a director, by letter addressed to the Company, for each and every complete 7% shareholding, so however that those members who hold that percentage separately are required to exercise this right. The remaining directors are elected at the Annual General Meeting.

#### Auditors

The auditors, PricewaterhouseCoopers, have indicated their willingness to continue in office and a resolution for their reappointment will be proposed at the Annual General Meeting.

By order of the Board



M.C. Grech Chairman and C.E.O.

Middle Sea House Floriana,

11 April 2003

Id-diretturi jipprežentaw ir-rapport taghhom u d-dikjarazzjonijiet finanzjarji ghas-sena li ghalqet fil-31 ta' Dičembru 2002.

#### Attivitajiet principali

L-attivitajiet principali tal-Grupp huma n-negozju ta' l-assigurazzjoni, inkluż negozju ta' assigurazzjoni ghat-tul.

#### Kif sejjer in-negozju

Kif sejjer in-negozju
Il-Grupp irreģistra qligh ta' Lm1,265,113 qabel il-hlas tat-taxxa u ta'
interess minoritarju mqabbel ma' Lm1,407,314 fis-sena 2001.
Negozju ta' assigurazzjoni ģenerali tul is-sena baqa' jaghti rizultati
favorevoli uģģenera profitt ta' Lm853,941 tul is-sena 2002 (2001:
Lm999,261). L-operazzjoni tal-Grupp fl-Italja kienet kontribut
ewlieni ghal kif mar in-negozju din is-sena. Operazzjonijiet ta'
negozju ghal medda ta' tul ta' żmien, li principalment isir bis-sahha
ta' interess partecipattiv, tjieb fuq is-sena l-ohra u rreģistra profitt ta'
Lm340,157 (2001: Lm162,950). Negozju ta' riassigurazzjoni
internazzjonali, li l-Grupp ma baqax jissottoskrivi f'Novembru 2000,
baqa' sejjer bil-pročess ta' l-gheluq skond il-previžjonijiet ģenerali, u
l-impatt ta' dan in-negozju fuq ir-rizultati tas-sena 2002 kien
negliģibbli. negliģibbli.

Il-profitt tal-Grupp ghas-sena ammonta ghal Lm1,140,463 (2001: Lm1,423,322), wara li tqiesu l-interessi minoritarji fis-sussidjarja Taljana. Id-diretturi jistennew li l-livell preženti ta' attività jinżamm fil-futur safejn wiehed jista' jara.

#### Riżultati u dividendi

ll-kont ta' qligh u telf konsolidat jinsab f paġna 35. Id-diretturi jirrikkmandaw il-hlas ta' dividend nett ta' Lm568,750 (2001: Lm568,750) li hu ekwivalenti ghal dividend gross ta' 7 čenteżmi kull sehem (2001: 7 čenteżmi).

#### Diretturi

Id-diretturi tal-Kumpanija tul is-sena kienu:

M.C. Grech – Chairman u C.E.O., J.F.X. Zahra B.A. (Hons.) Econ., M.A. (Econ.), M.C.I.M., M.M.R.S. – Deputat Chairman, H. Attard Montalto, G. Bonnici – mahtur 22 ta' Ĝunju 2002, P. Borg, E. Caruana Demajo IL.D., A. Corsi (Degree in Statistics and Actuarial Services, Associate of the Italian Society of Actuaries "Ordine Nazionale degli Attuari") – mahtur 8 ta' April 2002, G. Debono Grech PL, FIMSM, B.A. Leg & Hum.St., M.Jur – mahtur 22 ta' Gunju Grech PL, FIMSM, B.A. Leg & Hum.St., M.Jur – mahtur 22 ta' Gunju 2002, J.C. Grech B.A. (Hons.) Econ., M.A. (Econ.), Dip.ICEI (A'dam), PhD (Geneva). F.C.I.B., M.B.I.M., F.M.I.M., L. Grech M.A. (Oxon.), M. Grima Dip.M.S., M.B.A. (Henley), M.I.M., M. Sparberg Dr Jur – mahtur 25 ta' Frar 2002, L. Spiteri M.A. (Oxon.), D. Sugranyes Bickel ("License en Sciences Economiques of Sociates") – mahtur 22 ta' Gunju 2002, F. Xerri De Caro A.C.I.B., G. Daboni – irriżenja 31 ta' Jannar 2002, E.P. Delia B.A. (Hons.) Econ., M.A., M.Litt (Oxon) – irriżenja 22 ta' Gunju 2002, R.R. Franke – irriżenja 25 ta' Frar 2002, F. Spiteri - irriżenja 22 ta' Gunju 2002.

Skond l-Artikli ta' Assożjazzjoni tal-Kumpanija, id-diretturi kollha jirtiraw mill-kariga taghhom fil-Laqgha Ġenerali Annwali u jkunu jistghu jigu eletti jew appuntati mill-gdid. Dawk il-membri li jew ghal rashom jew flimkien ikollhom mhux inqas minn 7% tad-drittijiet ghall-voti totali jkollhom id-dritt li jappuntaw direttur, b'ittra indirizzata lill-Kumpanija, iżda b'mod li dawk il-membri li ghandhom din il-perčentwali separatament huma obbligati jużaw dan id-dritt. Id-diretturi l-ohra jkunu eletti fil-Laqgha Ğenerali Annwali.

L-awdituri, PricewaterhouseCoopers, wrew ir-rieda taghhom li jibqghu fil-kariga u riżoluzzjoni ghall-hatra mill-ģdid taghhom se titressaq fil-Laqgha Ĝenerali Annwali.

J.F.X. Zahra Deputy Chairman

# **Corporate Governance - Statement of Compliance**

In October 2001, the Council of the Malta Stock Exchange approved a Code of Principles of Good Corporate Governance (the "Principles") which, in accordance with Bye-law 6.05.07 (i), companies whose securities are quoted on the Official List or the Alternative Companies List should endeavour to adopt. Although their adoption is not mandatory, the Principles have been included as an Appendix to the Bye-Laws of the Exchange, and listed companies are required to include a Statement of Compliance in their Annual Report supported by a report of the

As a public company since its foundation, Middlesea Insurance p.l.c. (the "Company") welcomes the development and publication of the Principles, which it views as consistent with its own values. In the course of the year the directors have reviewed the Principles to determine the scope for their adoption within the Company. In certain areas, the governance procedures applied within the Company have been amended to implement the recommendations included in the Principles. Having regard also to other recognised models of corporate governance, the Company has in places retained or adopted alternative measures.

#### Role and responsibilities

The Board acknowledges its statutory mandate to conduct the administration and management of the Company. The Board, in fulfilling this mandate and discharging its duty of stewardship of the Company, assumes responsibility for the following:

- (a) setting business objectives, goals and the general strategic direction for management with a view to maximise value;
- (b) reviewing and approving the business plans and targets that are submitted by management and working with management in the implementation of these plans;
- (c) identifying the principal business risks of the Company and overseeing the implementation and monitoring of appropriate risk management systems;
- (d) ensuring that effective internal control and management information systems for the Company are in place;
- (e) assessing the performance of the Company's executive officers, including monitoring the establishment of appropriate systems for succession planning and for approving the compensation levels of such executive officers; and
- (f) ensuring that the Company has in place a policy to enable it to communicate effectively with shareholders, other stakeholders and the public generally.

The Board delegates authority and vests accountability for the Company's day to day business with a management team led by the Chairman and Chief Executive Officer.

Co-ordination of management activities is ensured through the operation of a Corporate Management Committee that is led by the Chairman and Chief Executive Officer, and that brings together the general managers of the Company and of its subsidiaries and principal associated company, including Middlesea Valletta Life Assurance Company Limited, Progress Assicurazioni S.p.A. and International Insurance Management Services Limited.

#### **Composition of the Board**

As regulated by the Company's Articles of Association and consistent with generally accepted practices in Malta, the appointment of directors to the Board is reserved exclusively to the Company's shareholders. A shareholder holding not less than 7% of voting rights of the issued share capital or a number of shareholders who between them hold not less than 7%, shall appoint one Director for every such 7% holding by letter addressed to the company; nine members of the Board were appointed in 2002 in terms of this rule. All shares not utilised to make appointments in terms of the above shall be entitled to vote at the Annual General Meeting, leading in 2002 to the election of a further five directors. All the directors so appointed or elected serve on the Board in a non-executive capacity.

Pursuant to the Company's Articles of Association, Mr Mario C. Grech, as a person holding a senior managerial position in the Company, was appointed at the Annual General Meeting through a separate election open to all

The Company's Listing Agreement with the Malta Stock Exchange, and regulatory requirements, require that prior to being appointed or elected directors, nominees undergo a screening process by the Exchange and by the Malta Financial Services Authority.

#### Material share transactions involving directors

During 2002 Corporacion Mapfre S.A., of which Mr. Domingo Sugranyes Bickel is a senior executive, acquired 290,930 shares in the Company from Assicurazioni Generali S.p.A. A company announcement regarding this transaction was made on 7 November 2002 in compliance with Malta Stock Exchange requirements. No other material transactions in the Company's shares were effected in which any director had a beneficial or non-beneficial

# **Corporate Governance - Statement of Compliance**

#### **Remuneration of directors**

As agreed by shareholders at the 2002 Annual General Meeting, an ad hoc committee was formed with the specific brief of submitting recommendations to the Board on non-executive directors' fees. This ad hoc committee was composed of three directors, Dr John C Grech, Dr Michael Sparberg and Mr Frank Xerri de Caro, together with Mr Emanuel Ellul and Mr Joseph Zrinzo, who was appointed for the purpose at the Annual General Meeting.

The ad hoc committee submitted its recommendations to the Board on 17 December 2002. The committee recommended that the annual fees receivable by a non-executive director by virtue of his office should amount to Lm3,000 per annum but that, given budgetary constraints, this amount should be reduced to Lm2,000 for the twelve month period ending 30 June 2003 alone.

A director has declined receiving remuneration in accordance with the established policy of the shareholder company with which he is employed. Fees payable to non-executive directors in respect of 2002 have therefore amounted to Lm13,000. Contracted emoluments paid to the executive director amounted to Lm42,485. The Company has paid insurance premiums of Lm4,164 during the year in respect of insurance cover in favour of its directors. Furthermore, provisions of Lm27,807 have been made in respect of contracted pension obligations.

#### **Board Committees**

The activities of the Board and of the Company's senior management team are supported by standing committees designed to assist in specialist activities and in governance issues.

#### Group Investments Committee

The Group Investments Committee is constituted by Mr Mario C. Grech, Mr Joseph F. X. Zahra, Mr Frank Xerri de Caro and Mr Louis Grech, directors, together with Mr Emanuel Ellul, Dr Reno Borg, Mr L. Lubelli and four members of management. The Committee oversees the investment activities of the Group, setting overall policies and guidelines, scrutinising and approving material transactions and monitoring results.

#### The Audit Committee

The Audit Committee is composed of Mr Hugh Attard Montalto, Mr Lino Spiteri, Mr Domingo Sugranyes Bickel and Mr Joseph F. X. Zahra. Its terms of reference are modelled mainly on the recommendations of the Cadbury Report and the Principles published by the Malta Stock Exchange. They include, inter alia, the responsibility of reviewing the Company's annual financial statements and of discussing such statements, and the results of the external audit process, with the external auditors. The external auditors attend the meetings of the Audit Committee and are entitled to convene a meeting of the committee if they consider that it is necessary.

#### The Remuneration Committee

A Remuneration Committee composed of Mr Peter Borg, Mr Louis Grech, Dr John C Grech, Dr Michael Sparberg and Mr Frank Xerri de Caro was established by the Board after the conclusion and approval of the report of the adhoc committee. This committee will concentrate on monitoring and ensuring the fair compensation of members of the Group's senior management team.

#### The Compliance Committee

The Compliance Committee is chaired by Dr Robert A. Staines and also comprises the Company Secretary, who serves as Compliance Officer for all companies within the Group in Malta, Dr. Richard Camilleri, the Company's legal advisor, and the general managers of the Group companies based in Malta. The Committee, in conjunction with the group Compliance Unit that reports to it, is concerned with establishing procedures to ensure compliance with all applicable laws and regulations, and with the prevention, detection and/or resolution of compliance problems.

In the case of Progress Assicurazioni S.p.A., a company incorporated in Italy, the role of the Compliance Committee is exercised by the Collegio Sindacale appointed in terms of applicable Italian law.

#### The exercise of the role of the Board

The activities of the Board are exercised in a manner designed to ensure that it can function independently of management and effectively supervise the operations of the Company.

# **Corporate Governance - Statement of Compliance**

In connection with each Board Meeting, the directors are served with a report by management. This report sets out the Company's management accounts since the date of the previous Board Meeting; it includes a management commentary on the results and on relevant events and decisions; and it sets out background information on any matter requiring the approval of the Board.

Apart from setting the strategy and direction of the Company, the Board is actively involved in monitoring progress against plans, in approving material or significant transactions.

The Board also monitors closely the key risk management policies and processes employed by the Middlesea Group, and which are central to the nature of its operations. These policies and processes deal, inter alia, with issues such as:

- (a) the reinsurance programme maintained by the group, ensuring the right balance between risk and reward and ensuring that the level of risk retention, particularly in the event of catastrophe, is consistent with the Company's resources;
- (b) the quality and creditworthiness of the reinsurance counterparties dealt with, to ensure the effectiveness of the reinsurance programme;
- (c) assessing pricing strategies in relation to the level of risk assumed and to market conditions generally;
- (d) the measures adopted to manage foreign currency risks both in relation to assets and to liabilities;
- (e) the measures adopted to ensure a balanced mix of investments;
- (f) the internal controls and other disciplines maintained, both within group companies and within agents and other intermediaries, to ensure the proper conduct in good faith of all operations; and
- (g) the level of capital resources supporting each business activity, to ensure adequate solvency both from a regulatory and business perspective.

The Board has direct access to the external auditors of the Company, who attend at Board meetings at which the Company's financial statements are approved. Moreover, in ensuring compliance with statutory requirements and with continuing listing obligations, and in addition to the input of the Compliance Committee, the Board is advised directly, as appropriate, by its appointed broker, legal advisor and the external auditors.

Directors are entitled to seek independent professional advice at any time on any aspect of their duties and responsibilities, at the Company's expense.

It is the practice of the Board that when a potential conflict of interest arises in connection with any transaction or other matter, the potential of interest is declared and the individual concerned refrains from taking part in proceedings relating to the matter or decision. The Board minutes invariably include a record of such declaration and of the action taken by the individual director concerned. In all other circumstances, the directors play a full and constructive role in the Company's affairs.

During the 2002 financial year, the Board held six meetings.

#### **Communications with Shareholders**

Pursuant to the Company's statutory obligations in terms of the Companies Act and the Malta Stock Exchange Byelaws, the Annual Report and Financial Statements, the declaration of a dividend, the election of directors, the appointment of the auditors and the authorisation of the directors to set the auditors' fees, and other special business, are proposed and approved at the Company's Annual General Meeting.

The Company communicates with its shareholders by way of the Annual Report and Financial Statements, by publishing its results on a six-monthly basis during the year, and through periodical company announcements to the market in general. The level of disclosure adopted in the Annual Report is designed to go beyond statutory obligations, to serve as an effective means of communication and information on the Company's business. It is further amplified upon in the presentations given to shareholders in the course of the Annual General Meeting.

Periodical information meetings for investors and financial intermediaries are also held when the Board deems appropriate to ensure an informed market in the Company's shares.

### Report of the auditors on the Statement of Compliance on Corporate Governance

To the members of Middlesea Insurance p.l.c. pursuant to the Malta Stock Exchange Bye-Law 6.05.07(iii)

The Malta Stock Exchange Bye-Law 6.05.07(ii) requires the company's directors to include in their Annual Report a Statement of Compliance to the extent to which they have adopted the Code of Principles of Good Corporate Governance and the effective measures that they have taken to ensure compliance with those Principles.

Our responsibility, as auditors of the company, is laid down by the Malta Stock Exchange Bye-Law 6.05.07(iii) which requires us to include a report on the Statement of Compliance.

We read the Statement of Compliance and consider whether it is consistent with audited financial statements. We consider the implications for our report if we become aware of any apparent misstatements or material inconsistencies with these financial statements. Our responsibilities do not extend to considering whether this Statement is consistent with any other information included in the Annual Report.

We are not required to, and we do not, consider whether the board's statements on internal control included in the Statement of Compliance cover all risks and controls, or form an opinion on the effectiveness of the company's corporate governance procedures or its risk and control procedures.

In our opinion, the Statement of Compliance set out on pages 26 to 28 has been properly prepared in accordance with the requirements of the Malta Stock Exchange Bye-Law 6.05.07(ii).



167 Merchants Street Valletta Malta

11 April 2003

# Statement of directors' responsibilities

The directors are required by the Maltese Insurance Business Act, 1998 and the Maltese Companies Act, 1995 to prepare financial statements which give a true and fair view of the state of affairs of the Company and the Group as at the end of each financial period and of the profit or loss for that period.

In preparing the financial statements, the directors are responsible for ensuring that:

- appropriate accounting policies have been consistently applied and supported by reasonable and prudent judgements and estimates;
- the financial statements have been drawn up in accordance with International Financial Reporting Standards;
- the financial statements are prepared on the going concern basis unless it is inappropriate to presume that the Company and the Group will continue in business as a going concern.

The directors are also responsible for keeping proper accounting records which disclose with reasonable accuracy at any time the financial position of the Company and the Group and to enable them to ensure that the financial statements comply with the Maltese Insurance Business Act, 1998 and with the Maltese Companies Act, 1995. They are also responsible for ensuring that an appropriate system of internal control is in operation to provide them with reasonable assurance that the assets of the Company and the Group are properly safeguarded and that fraud and other irregularities will be prevented or detected.

### Report of the auditors on the financial statements

To the Members of Middlesea Insurance p.l.c.

We have audited the financial statements on pages 32 to 72. As described in the statement of directors' responsibilities on page 30, these financial statements are the responsibility of the Company's directors. Our responsibility is to form an independent opinion, based on our audit, on these financial statements and to report our opinion to you.

We conducted our audit in accordance with International Standards on Auditing. Those Standards require that we plan and perform the audit to obtain reasonable assurance about whether the financial statements are free of material misstatement. An audit includes examining, on a test basis, evidence supporting the amounts and disclosures in the financial statements. An audit also includes assessing the accounting principles used and significant estimates made by the directors, as well as evaluating the overall financial statement presentation. We believe that our audit provides a reasonable basis for our opinion.

Our evaluation of the presentation of information has had regard to the statutory requirements for insurance companies to maintain equalisation reserves. The nature of equalisation reserves and the amount set aside at 31 December 2002 are disclosed in accounting policy 5 and note 26.

In our opinion the financial statements give a true and fair view of the state of affairs of the Company and the Group as at 31 December 2002 and of the profit, changes in equity and cash flows for the year then ended in accordance with the requirements of the Maltese Insurance Business Act, 1998 and the Maltese Companies Act, 1995.



167 Merchants Street Valletta Malta

11 April 2003

# **Profit and Loss account Technical account - general business**

### **Annual business**

			Group	Co	mpany
	Notes	2002 Lm	2001 Lm	2002 Lm	2001 Lm
	Notes	Lili	LIII	Lili	LIII
<b>Earned premiums, net of reinsurance</b> Gross premiums written Outward reinsurance premiums	1	30,970,330 (6,190,175)	23,462,818 (6,616,345)	12,523,384 (4,776,571)	11,616,010 (5,903,548)
Net premiums written	-	24,780,155	16,846,473	7,746,813	5,712,462
Change in the gross provision for unearned premiums Change in the provision for unearned prem	iums,	(1,694,423)	(2,175,123)	(500,422)	(743,339)
reinsurers' share		233,654	(604,151)	148,097	(585,704)
	-	(1,460,769)	(2,779,274)	(352,325)	(1,329,043)
Earned premiums, net of reinsurance		23,319,386	14,067,199	7,394,488	4,383,419
Allocated investment return transferred from the non-technical account	4	1,252,262	1,157,135	367,010	698,059
Total technical income	-	24,571,648	15,224,334	7,761,498	5,081,478
Claims incurred, net of reinsurance Claims paid - gross amount - reinsurers' share		16,342,720 (4,408,165)	16,383,787 (4,480,417)	7,924,089 (2,950,549)	7,319,937 (3,783,724)
	-	11,934,555	11,903,370	4,973,540	3,536,213
Change in the provision for claims - gross amount - reinsurers' share	-	6,948,763 320,038 7,268,801	1,925,299 (1,969,012) (43,713)	1,017,888 483,194 1,501,082	659,694 (209,860) ————————————————————————————————————
	-	7,200,001	(43,713)	1,501,002	
Claims incurred, net of reinsurance		19,203,356	11,859,657	6,474,622	3,986,047
Net operating expenses	3	4,498,008	2,365,416	1,655,328	566,947
Change in the equalisation provision		16,343	-	16,343	-
Total technical charges		23,717,707	14,225,073	8,146,293	4,552,994
Balance on the technical account for general annual business (page 35)		853,941	999,261	(384,795)	528,484

# **Profit and Loss account Technical account - general business**

#### **Fund business**

Fund business		_		_	
		2002	<b>coup</b> 2001		mpany 2001
	Notes	zooz Lm	2001 Lm	2002 Lm	2001 Lm
E					
<b>Earned premiums, net of reinsurance</b> Gross premiums written	1	136,959	380,961	547,079	639,583
Outward reinsurance premiums	•	(16,156)	(175,450)	(16,156)	(187,416)
Earned premiums, net of reinsurance	-	120,803	205,511	530,923	452,167
Allocated investment (expenses)/return transferred from the non-technical					
account	4	(12,108)	49,558	(12,108)	49,558
Total technical income		108,695	255,069	518,815	501,725
Claims incurred, net of reinsurance					
Claims paid - gross amount		1,670,503	2,821,080	1,743,116	2,858,448
- reinsurers' share		(661,360)	(1,002,417)	(661,360)	(1,002,417)
		1,009,143	1,818,663	1,081,756	1,856,031
Change in the provision for claims					
- gross amount - reinsurers' share		(2,196,246) 1,101,566	(1,187,614) (333,632)	(2,061,778) 1,101,566	(1,100,519) (333,632)
		(1,094,680)	(1,521,246)	(960,212)	(1,434,151)
Claims incurred, net of reinsurance		(85,537)	297,417	121,544	421,880
Net operating expenses	3	31,756	171,919	252,996	294,112
Change in the equalisation provision		1,401	-	1,401	-
Total technical charges	-	(52,380)	469,336	375,941	715,992
Balance on the technical account for general fund business (page 35)		161,075	(214,267)	142,874	(214,267)

# **Profit and Loss account Technical account - long term business**

	Notes	Group 2002 Lm	and Company 2001 Lm
Earned premiums, net of reinsurance		000 000	400.070
Gross premiums written Outward reinsurance premiums	1	608,809 (287,113)	482,979 (228,818)
Earned premiums, net of reinsurance		321,696	254,161
Investment income Income from other investments		37,310	37,462
mediae nom outer investments		07,010	07,102
Other technical income, net of reinsurance			67
Total technical income		359,006	291,690
Claims incurred, net of reinsurance Claims paid			
- gross amount - reinsurers' share		370,614 (214,955)	420,157 (217,287)
		155,659	202,870
Change in the provision for claims			
- gross amount - reinsurers' share		1,067 8,308	(50,974) 20,648
		9,375	(30,326)
Claims incurred, net of reinsurance		165,034	172,544
<b>Change in other technical provisions, net of reinsura</b> Long term business provision, net of reinsurance	nnce		
- gross amount - reinsurers' share		30,576 793	48,178 (26,053)
		31,369	22,125
Net operating expenses	3	73,289	58,702
Total technical charges		269,962	253,371
Balance on the technical account for long term busin	ness (page 35)	89,314	38,319

# **Profit and Loss account** Non-technical account

		Group		Company		
		2002	2001	2002	2001	
Balances on technical accounts	Notes	Lm	Lm	Lm	Lm	
General business – annual (page 32)		853,941	999,261	(384,795)	528,484	
General business – fund (page 33)		161,075	(214,267)	142,874	(214,267)	
Long term business (page 34)		89,314	38,319	89,314	38,319	
		1,104,330	823,313	(152,607)	352,536	
Share of group undertaking's profit	4			700 F0F	100.054	
before tax involved in general business Share of participating interest's profit	4	-	-	533,585	133,854	
before tax involved in long term business	4	250,843	124,631	250,843	124,631	
	_					
Total income from insurance activities		1,355,173	947,944	631,821	611,021	
Share of group undertakings'	,			100.000	70.100	
profit before tax Other investment income	4	2,564,385	2,803,148	182,996 1,281,550	78,106 2,023,625	
Investment expenses and charges	4	(654,530)	(501,768)	(582,916)	(466,517)	
Allocated investment return transferred	•	(00 1,000)	(001,700)	(002,010)	(100,011)	
to the general business technical account	4	(1,240,154)	(1,206,693)	(354,902)	(747,617)	
Other income	5	455,514	315,962	-	203,949	
Other charges		(1,064,438)	(920,950)	(258,796)	(409,904)	
Continuing operations		1,265,113	1,677,809	748,916	1,532,829	
Discontinuing operation	2	150,837	(240,166)	150,837	(240,166)	
Operating profit on ordinary activities						
before tax	6	1,415,950	1,437,643	899,753	1,292,663	
Provision for loss on discontinuing operation	27	(150,837)	(30,329)	(150,837)	(30,329)	
Profit on ordinary activities before tax		1,265,113	1,407,314	748,916	1,262,334	
Tax on profit on ordinary activities	8	521,070	155,575	391,547	160,988	
Profit on ordinary activities after tax	_	1,786,183	1,562,889	1,140,463	1,423,322	
Minority interests	24	(645,720)	(139,567)	-	-	
Profit for the financial year		1,140,463	1,423,322	1,140,463	1,423,322	
	_					
Earnings per share	10	9.1c	11.4c	9.1c	11.4c	

# **Balance sheet**

			Group	C	ompany
		2002	2001	2002	2001
	Notes	Lm	Lm	Lm	Lm
ASSETS					
Investments					
Land and buildings - investment property	12	3,518,177	3,770,729	2,618,813	2,872,872
Investments in group undertakings	13	-	-	3,615,204	2,930,186
Investment in participating interest	14	7,720,519	6,799,697	7,720,519	6,799,697
Other financial investments - held-to-maturity	15	3,547,455	2 260 767		
- deposits with banks or credit institutions	16	4,995,184	3,360,767 2,575,623	3,151,701	1,649,258
- other originated loans and receivables	17	3,204,004	4,276,095	2,801,304	3,051,100
- available-for-sale	18	24,586,369	20,515,573	10,616,822	12,176,057
Deposits with ceding undertakings	10	137,841	243,229	139,604	243,229
	-	47,709,549	41,541,713	30,663,967	29,722,399
	_	47,703,343	41,541,715	30,003,307	
Reinsurers' share of technical provision	ns				
Provision for unearned premiums		1,809,414	1,564,708	1,575,372	1,427,275
Long term business provision	25	81,018	81,811	81,018	81,811
Claims outstanding	19	12,828,392	13,914,346	4,816,438	6,409,506
	_	14,718,824	15,560,865	6,472,828	7,918,592
Debtors arising out of direct insurance oper-policyholders - intermediaries Debtors arising out of reinsurance operation Amounts owed by group undertakings Other debtors Taxation recoverable		201,133 5,886,562 507,262 689,891 896,668 8,181,516	147,134 4,533,902 791,521 - 753,394 1,183,404 7,409,355	201,133 3,425,975 507,262 1,134,631 487,676 5,756,677	147,134 2,800,602 791,521 992,366 601,770 5,333,393
Other assets					
Tangible assets	20	1,244,261	1,093,641	447,968	466,238
Deferred taxation	27	944,455	284,096	546,911	264,518
Cash at bank and in hand		5,543,343	3,311,177	1,119,365	1,445,692
	_	7,732,059	4,688,914	2,114,244	2,176,448
Prepayments and accrued income					
Accrued interest and rent		703,599	680,146	338,355	394,546
Deferred acquisition costs		1,105,685	1,030,887	1,105,685	1,030,887
Other prepayments and accrued income		703,609	570,650	646,962	537,850
	_	2,512,893	2,281,683	2,091,002	1,963,283
Total assets		80,854,841	71,482,530	47,098,718	47,114,115
	_				

# **Balance sheet**

			Group	Company		
		2002	2001	2002	2001	
	Notes	Lm	Lm	Lm	Lm	
LIABILITIES						
Capital and reserves						
Called up share capital	21	6,250,000	6,250,000	6,250,000	6,250,000	
Share premium account		1,192,500	1,192,500	1,192,500	1,192,500	
Revaluation reserve	22	766,209	1,386,355	766,209	1,386,355	
Other reserves	23	4,212,166	3,459,596	4,212,166	3,459,596	
Profit and loss account		8,789,965	8,218,252	8,789,965	8,218,252	
		21,210,840	20,506,703	21,210,840	20,506,703	
Minority interests	24	2,576,946	2,056,577	-	-	
Technical provisions						
Provision for unearned premiums		10,218,463	8,353,546	5,109,560	4,609,138	
Long term business provision	25	224,519	193,943	224,519	193,943	
Claims outstanding		36,159,522	30,651,739	13,132,014	14,174,837	
Equalisation provision	26	17,744	-	17,744	-	
		46,620,248	39,199,228	18,483,837	18,977,918	
Provisions for other risks and charges	27	305,709	346,907	8,558	85,836	
Deposits received from reinsurers	_	1,638,043	1,652,530	1,414,654	1,393,697	
Creditors						
Creditors arising out of direct insurance operations Creditors arising out of		2,047,296	1,458,434	936,559	894,706	
reinsurance operations		682,684	789,540	682,684	789,540	
Amounts owed to credit institutions	28	1,589,930	1,586,014	1,589,930	1,586,014	
Amounts owed to participating interest		1,168,155	1,150,702	755,005	780,900	
Other taxation and social security	_	115,373	343,426	-	-	
		5,603,438	5,328,116	3,964,178	4,051,160	
Accruals and deferred income		2,899,617	2,392,469	2,016,651	2,098,801	
Total liabilities		80,854,841	71,482,530	47,098,718	47,114,115	

The financial statements on pages 32 to 72 were authorised for issue by the Board on 11 April 2003 and were signed on its behalf by:

M.C. Grech Chairman and C.E.O.

J.F.X. Zahra Deputy Chairman

# **Statement of changes in equity**

## Group

	Notes	Share capital Lm	Share premium account Lm	Revaluation reserve Lm	Other reserves Lm	Profit & loss account Lm	Total Lm
Balance at 1 January 2001		6,250,000	1,192,500	2,740,715	3,172,200	7,347,430	20,702,845
Available-for-sale investments - net fair value losses, net of deferred taxation - transfer to net profit on realisation of investments,	: 22	-	-	(1,357,165)	-	-	(1,357,165)
net of deferred taxation Share of participating	22	-	-	79,060	-	-	79,060
interest's reserves Currency translation	22,23	-	-	(76,255)	321,300	-	245,045
differences	23	-	-	-	(33,904)	-	(33,904)
Net (losses)/gains not recogning in profit and loss account Dividends for 2000 Profit for the financial year	ised 11	- - -	- - -	(1,354,360)	287,396 - -	(552,500) 1,423,322	(1,066,964) (552,500) 1,423,322
	_						
Balance at 31 December 20	01 6	5,250,000	1,192,500	1,386,355	3,459,596	8,218,252	20,506,703
Balance at 1 January 2002	_	6,250,000	1,192,500 1,192,500	<b>1,386,355</b> 1,386,355	<b>3,459,596</b> 3,459,596	<b>8,218,252</b> 8,218,252	20,506,703
Balance at 1 January 2002  Available-for-sale investments	-						
Balance at 1 January 2002  Available-for-sale investments - net fair value losses, net of deferred taxation	-						
Balance at 1 January 2002  Available-for-sale investments - net fair value losses, net of deferred taxation - transfer to net profit, net of deferred taxation	- :			1,386,355			20,506,703
Balance at 1 January 2002  Available-for-sale investments - net fair value losses, net of deferred taxation - transfer to net profit, net of deferred taxation Share of participating interest's reserves	: 22			1,386,355			20,506,703
Balance at 1 January 2002  Available-for-sale investments - net fair value losses, net of deferred taxation - transfer to net profit, net of deferred taxation Share of participating	22 22			1,386,355 (709,975) 84,458	3,459,596		20,506,703 (709,975) 84,458
Balance at 1 January 2002  Available-for-sale investments - net fair value losses, net of deferred taxation - transfer to net profit, net of deferred taxation Share of participating interest's reserves Currency translation	22 22 22,23 23			1,386,355 (709,975) 84,458	3,459,596 - - 657,900		20,506,703 (709,975) 84,458 663,271

# Statement of changes in equity

## Company

	Notes	Share capital Lm	Share premium account Lm	Revaluation reserve Lm	Other reserves Lm	Profit & loss account Lm	Total Lm
Balance at 1 January 2001	(	3,250,000	1,192,500	2,740,715	3,172,200	7,347,430	20,702,845
Available-for-sale investments: - net fair value losses, net of deferred taxation - transfer to net profit on	22	-	-	(1,031,597)	-	-	(1,031,597)
realisation of investments, net of deferred taxation	22	-	-	87,973	-	-	87,973
Share of group undertakings' reserves	22	-	-	(334,481)	-	-	(334,481)
Share of participating interest's reserves	22,23	-	-	(76,255)	321,300	-	245,045
Currency translation differences	23	-	-	-	(33,904)	-	(33,904)
Net (losses)/gains not recognise in profit and loss account Dividends for 2000 Profit for the financial year	ed 11	- - -	- - -	(1,354,360)	287,396 - -	(552,500) 1,423,322	(1,066,964) (552,500) 1,423,322
Balance at 31 December 200	01 6,	,250,000	1,192,500	1,386,355	3,459,596	8,218,252	20,506,703
Balance at 1 January 2002	(	3,250,000	1,192,500	1,386,355	3,459,596	8,218,252	20,506,703
Available-for-sale investments: - net fair value losses, net of deferred taxation - transfer to net profit,	22	-	-	(478,901)	-	-	(478,901)
net of deferred taxation Share of group undertakings'	22	-	-	155,233	-	-	155,233
reserves Share of participating	22	-	-	(301,849)	-	-	(301,849)
interest's reserves Currency translation	22,23	-	-	5,371	657,900	-	663,271
differences	23	-	-	-	94,670	-	94,670
Net (losses)/gains not recognise in profit and loss account Dividends for 2001 Profit for the financial year	d 11	- - -	- - - -	(620,146)	752,570 - -	(568,750) 1,140,463	132,424 (568,750) 1,140,463
Balance at 31 December 200	02 6,	,250,000	1,192,500	766,209	4,212,166	8,789,965	21,210,840

# **Cash flow statement**

		Gı	roup	Company		
		2002	2001	2002	2001	
	Notes	Lm	Lm	Lm	Lm	
Operating activities						
Cash generated from/(used in) operations	29	8,095,259	549,009	47,251	(397,304)	
Tax recovered/(paid)		281,514	(3,273)	114,094	99,348	
Net cash generated from/(used in)						
operating activities	-	8,376,773	545,736	161,345	(297,956)	
Investing activities Purchase of investment property	12	(3,676)	(1,735,797)	(3,676)	(1,735,797)	
Disposal of investment property	12	505,883	3,100,633	505,883	3,100,633	
Purchase of financial investments	14-18	(17,378,926)	(7,972,133)	(3,723,896)	(5,339,699)	
Disposal of financial investments	15-18	12,882,980	8,333,532	4,736,391	5,092,793	
Purchase of tangible assets	20	(293,934)	(125, 226)	(100,643)	(85,457)	
Disposal of tangible assets	20	30,660	760	30,660	760	
Net cash (used in)/generated from						
investing activities		(4,257,013)	1,601,769	1,444,719	1,033,233	
	-					
Financing activities						
Bank loans	28	3,916	(1,137)	3,916	(1,137)	
Dividends paid to group shareholders	11	(568,750)	(552,500)	(568,750)	(552,500)	
Dividends paid to minority interests	24	(14,700)	20.000	-	-	
Share issue proceeds from minority interests	-		20,000			
Net cash used in financing activities		(579,534)	(533,637)	(564,834)	(553,637)	
	-	,,				
Increase in cash and cash equivalents		3,540,226	1,613,868	1,041,230	181,640	
nicrease in cash and cash equivalents		3,340,220	1,013,808	1,041,230	101,040	
Movement in cash and cash equivalents						
At beginning of year		6,356,454	4,712,738	2,742,308	2,560,668	
Net cash inflow		3,540,226	1,613,868	1,041,230	181,640	
Effect of exchange rate changes		154,319	29,848	-	-	
At end of year	30	10,050,999	6,356,454	3,783,538	2,742,308	
J		, , ,	, ,	, , ,		

The principal accounting policies adopted in the preparation of these financial statements are set out below.

#### 1. Basis of preparation

These financial statements are prepared in accordance with the Maltese Insurance Business Act, 1998 and the Maltese Companies Act, 1995, which requires their preparation in accordance with International Financial Reporting Standards.

The preparation of financial statements in conformity with the above reporting framework requires the use of estimates and assumptions that affect the reported amounts of revenues and expenses during the reporting period. Although these estimates are based on management's best knowledge of current events and actions, actual results ultimately may differ from these estimates.

The financial statements are prepared under the historical cost convention as modified to include the fair valuation of available-for-sale investments and the share of participating interest's value of in-force business.

#### 2. Form and content of these financial statements

The Maltese Insurance Business Act, 1998 governs the form and content of the financial statements. The Company has followed regulations issued in terms of this Act in the preparation of these financial statements

#### 3. Consolidation

#### (a) Group undertakings

Group (or subsidiary) undertakings, which are those companies in which the Group, directly or indirectly, has an interest of more than one half of the voting rights or otherwise has power to exercise control over the operations, have been consolidated. Subsidiaries are consolidated from the date on which effective control is transferred to the Group and are no longer consolidated from the date of disposal. On acquisition of a subsidiary undertaking, all of its assets and liabilities that exist at the date of acquisition are recorded at their fair values reflecting their condition at that date. All intercompany transactions between group companies are eliminated. Where necessary, accounting policies for subsidiaries are changed to ensure consistency with the policies adopted by the Group. Separate disclosure is made of minority interests.

A listing of the Group's principal subsidiaries is set out in note 13.

#### (b) Participating interests

Interests in participating interests are accounted for by the equity method of accounting. These are undertakings over which the Group has significant influence, but which it does not control. Equity accounting involves recognising in the profit and loss account the share of the participating interest's profit or loss for the year. The interest in the participating interest is carried in the balance sheet at an amount that reflects the share of the net assets of the participating interest. Where necessary, accounting policies for participating interests are changed to ensure consistency with the policies adopted by the Group.

A listing of the Group's principal participating interests is set out in note 14.

#### (c) Foreign currency translation

Profit and loss accounts of foreign entities are translated into the Group's reporting currency at the weighted average exchange rates for the year, and balance sheets are translated at the exchange rates ruling on 31 December. Exchange differences arising from the retranslation of the net investment in foreign subsidiaries are taken to shareholders' equity. On disposal of a foreign entity, accumulated exchange differences are recognised in the profit and loss account as part of the gain or loss on sale.

### 4. Basis of accounting

#### (a) General business - annual basis

The results for direct business are determined on an annual basis whereby the incurred cost of claims, commission and related expenses are charged against the earned proportion of premiums, net of reinsurance

- (i) Premiums written relate to business incepted during the year less cancellations.
- (ii) Unearned premiums represent the proportion of premiums written in the year that relate to unexpired terms of policies in force at the balance sheet date, calculated on a time apportionment basis.
- (iii) Acquisition costs, which represent commission and other related expenses, are deferred over the period in which the related premiums are earned.
- (iv) Claims incurred comprise claims and related expenses paid in the year and changes in the provisions for outstanding claims, including provisions for claims incurred but not reported and related expenses, together with any other adjustments to claims from previous years. Where applicable, deductions are made for salvage and other recoveries.

### 4. Basis of accounting - continued

#### (a) General business - annual basis (continued)

- (v) Claims outstanding represent the ultimate cost of settling all claims (including direct and indirect claims settlement costs) arising from events which have occurred up to the balance sheet date, including provision for claims incurred but not yet reported, less any amounts paid in respect of those claims. Where applicable claims outstanding are reduced by anticipated salvage and other recoveries.
- (vi) Provision has been made for any deficiencies arising when unearned premiums, net of associated acquisition costs, are insufficient to meet expected claims and expenses after taking into account future investment return on the investments supporting the unearned premiums provision and unexpired risks provision. The expected claims are calculated having regard to events that have occurred prior to the
- (vii)Premium payments arising as a result of portfolio transfers are accounted for as written premiums or outward reinsurance as appropriate. Portfolio claims payments are debited or credited to claims paid.

#### (b) General business - fund basis

The technical result for reinsurance business is determined using a fund basis of accounting recognising that the Group is not always able to obtain sufficient, timely information in respect of premiums and claims for reliable estimates to be made on an annual basis of accounting. Under the fund basis, premiums and claims are allocated to each underwriting year beginning 1 January, the results of which are determined and reported when the underwriting year is closed after three years of development, at which time any profits are recognised. Losses on open years are provided for as soon as they become anticipated.

- (i) Premiums written relate to business incepted during the year, together with any difference between booked premiums for prior years and those previously accrued, and include estimates of premiums due but not yet receivable or notified to the Company.
- (ii) The insurance fund is included within the technical provision for claims outstanding and is assessed after making full provision for the estimated ultimate costs of all claims, including the related expenses, whether reported or not, in respect of each underwriting year. The level of the insurance fund is established using statistical projections of the amounts that the Company expects the ultimate settlement will cost, based on the current facts and circumstances.

While the Group has taken into account all available information within its assessment of future claims liabilities, there is nevertheless inherent uncertainty. The ultimate liability may vary as a result of subsequent information and events which may result in adjustments being made to the amounts provided.

### (c) Long term business

Premiums, including reinsurance premiums, and claims are accounted for when due for payment. Reinsurance recoveries are accounted for in the same period as the related claim. Profits which accrue as a result of actuarial valuations are released to the non-technical profit and loss account. Any shortfall between actuarial valuations and the balance on the long term business provision is appropriated from the non-technical profit and loss

#### 5. Equalisation provision

Amounts are set aside as equalisation provisions in accordance with section 17 (7) of the Maltese Insurance Business Act, 1998 for the purpose of mitigating exceptional levels of underwriting losses in future years. The amounts set aside are not liabilities because they are in addition to the provision required to meet the anticipated ultimate cost of settlement of outstanding claims at the balance sheet date. Notwithstanding this they are required by the Maltese Insurance Business Act, 1998 to be included within technical provisions.

### 6. Land and buildings - investment property

Freehold and leasehold properties treated as investments principally comprise office and other commercial buildings that are held for long-term rental yields and that are not occupied by the Group. Investment property is stated in the balance sheet at cost less accumulated depreciation and impairment losses. Maintenance expenses and repairs are recognised as an expense. Subsequent expenditure that increases the value of property is capitalised if it extends the useful life. The capitalised costs of buildings are amortised over 100 years at most, in accordance with their useful lives. If the recoverable amount of land and buildings falls below its carrying amount and the diminuition in value is likely to be permanent, the carrying amount is reduced to the recoverable amount. Any impairment loss is recognised as an investment expense in the profit and loss account. Realised gains and losses on the sale of investment property are credited or charged to the profit and loss account.

### 7. Investments in group undertakings and participating interests

Investments in group undertakings and participating interests are accounted for by the equity method of accounting. Equity accounting involves recognising in the profit and loss account the share of the group undertakings' and participating interests' profit or loss for the year. The interest in the group undertakings and the participating interests is carried in the balance sheet at an amount that reflects the share of the net assets of the group undertakings and the participating interests.

#### 8. Share of participating interest's value of in-force business

The value of in-force business is determined by the directors of the participating interest, based on the advice of the company's consulting actuaries. The valuation represents the discounted value of projected future transfers to shareholders from policies in force at the year end, after making provision for taxation. In determining this valuation, assumptions relating to future mortality, persistence and levels of expenses are based on experience of the type of business concerned. Gross investment returns assumed vary depending upon the mix of investments held by the company and expected market conditions.

Annual movements in the share of the in-force business valuation are credited or debited to reserves and are included in the balance sheet as part of investments.

#### 9. Other financial investments

The Group classifies its investments into the following categories:

- (a) Held-to-maturity investments include securities with fixed or determinable payments and maturity that the Group has the intent and ability to hold to maturity.
- (b) Originated loans and receivables are financial assets created by the Group by providing money to debtors, other than those that are originated with the intent to be sold immediately or in the short term. They include, inter alia, securities acquired at original issuance, i.e. directly from the issuer.
- (c) Available-for-sale investments include all securities intended to be held for an indefinite period of time, which may be sold in response to needs for liquidity or changes in interest rates, exchange rates or equity prices.

The classification is dependant on the purpose for which the investments were acquired. The directors determine the appropriate classification of investments at the time of purchase and re-evaluate such designation on a regular basis. All purchases and sales of investments are recognised on the trade date, which is the date that the Group commits to purchase or sell the assets.

All investments are initially recorded at cost (which includes transaction costs). Available-for-sale investments are subsequently re-measured at fair value. Held-to-maturity investments and originated loans and receivables are carried at amortised cost using the effective yield method, less any provision for impairment. Deposits with banks or credit institutions are stated at face value. The fair value of quoted shares and securities and units in unit trusts classified as available-for-sale is based on quoted market prices at the balance sheet date. Unquoted equities are stated at a directors' valuation, in most cases by reference to the net asset backing of the investee. Unrealised gains and losses arising from changes in the fair value of available-for-sale investments are recognised in equity in a fair value reserve. When the investments are disposed or impaired, the related accumulated fair value adjustments in the revaluation reserve are included in the profit and loss account as gains or losses from investment securities. or losses from investment securities.

An investment is impaired when the carrying value is greater than the recoverable amount. The Group reviews the carrying value of its investments on a regular basis. If the carrying value of an investment is greater than its recoverable amount, the carrying value is reduced through a charge to the profit and loss account in the period of decline. The following are the policies used to determine whether there has been impairment:

- Quoted available-for-sale securities: The decision to make an impairment provision is based on a review of the issuer's current financial position and future prospects and an assessment of the probability that the current market price will recover to former levels. If the Group decides that an asset is impaired, the cumulative net loss previously recognised in equity that is not expected to recover is removed from equity and recognised in the net profit for the period.
- Non-quoted available-for-sale securities: The Group takes into consideration the issuer's current financial position and future prospects in determining whether an impairment provision is required.
- Held-to-maturity securities and originated loans and receivables: If it is probable that the Group will not be able to collect amounts due, principal and interest, according to the contractual terms of the security, the Group considers that impairment has taken place. The amount of the impairment loss is the difference between the asset's carrying value and the present value of expected future cash flows discounted at the security's original effective interest rate.

### 10. Deposits with ceding undertakings

Deposits retained on assumed reinsurance are claims which the reinsurers have on their clients for cash deposits that have been retained under the terms of reinsurance agreements. They are accounted for at face value.

#### 11. Investment return

Investment return comprises all investment income (which includes the amortisation charge in respect of investments carried at amortised cost), the share of group undertakings' and participating interests' profit before tax, realised gains and losses, and is net of investment expenses, charges and interest.

Dividends are recorded on the date when the shareholder's right to receive income is established. Interest, rents and expenses are accounted for on an accruals basis. Realised gains and losses on investments are calculated as the difference between net sales proceeds and the original purchase price or amortised value.

Investment return is initially recorded in the non-technical account. A transfer is made from the non-technical account to the general business technical account of the actual investment return on investments supporting the insurance technical provisions.

#### 12. Leases

Assets leased out under operating leases are included in investments in land and buildings. Rental income is recognised in the profit and loss account over the period of the lease to which it relates.

#### 13. Debtors

Debtors are carried at anticipated realisable value. An estimate is made for doubtful debtors based on a review of all outstanding amounts at the year end. Bad debts are written off during the year in which they are identified.

### 14. Tangible fixed assets

Tangible fixed assets are initially stated at cost, and are subsequently shown at cost less depreciation. Depreciation is calculated on the straight line method to write off the cost of the assets to their residual values over their estimated useful life as follows.

	%
Buildings	2.5 - 3
Leasehold improvements	2.5
Furniture, fittings and equipment	10 - 33.3
Motor vehicles	20

Gains and losses on disposals are determined by comparing proceeds with carrying amounts and are included in operating profit.

#### 15. Cash and cash equivalents

For the purposes of the cash flow statement, cash and cash equivalents comprise cash in hand, deposits held at call with banks and time deposits or treasury bills maturing within three months.

Goodwill represents the excess of the cost of an acquisition over the fair value of the Group's share of the net assets of the acquired subsidiary at the date of acquisition. Goodwill is amortised through the profit and loss account using the straight line method over its estimated useful life of four years. Amortisation of goodwill is included in other charges in the non-technical account.

#### 17. Dividends

Dividends on ordinary shares are recognised in equity in the period in which they are declared.

#### 18. Provisions

Provisions are recognised when the Group has a present legal or constructive obligation as a result of past events, it is probable that an outflow of resources will be required to settle the obligation, and a reliable estimate of the amount can be made.

### (a) Provision for loss on discontinuing operation

Provision has been made for the full cost of running-off a material category of business that the Group has ceased to write. Future investment income is taken into account in setting this provision to the extent that it is not already recognised in setting the technical provisions.

#### (b) Provision for severance indemnity

Provision is made for the legal obligation to pay a severance indemnity to personnel upon termination of their contract of employment. The obligation arises under Italian legislation and the provision is determined on the basis of length of service and remuneration for each employee whose contract of service is governed by Italian law.

#### 19. Deferred taxation

Deferred income tax is provided using the liability method for all temporary differences arising between the tax bases of assets and liabilities and their carrying values for financial reporting purposes. Currently enacted tax rates are used in the determination of deferred income tax.

The principal temporary differences arise on the revaluation of certain financial assets and unutilised tax losses and allowances. Deferred income tax related to fair value re-measurement of available-for-sale investments is charged or credited directly to equity. Deferred tax assets are recognised only to the extent that future taxable profit will be available such that realisation of the related tax benefit is probable.

### 20. Foreign currencies

Transactions in foreign currencies have been converted into Maltese Lira at the rates of exchange ruling on the date of the transaction. Assets and liabilities denominated in foreign currencies have been translated into Maltese Lira at the rates of exchange ruling at the balance sheet date. All resulting differences are taken to the profit and loss account. Translation differences on debt securities and other monetary financial assets measured at fair value are included in foreign exchange gains and losses. Translation differences on non-monetary items such as equities are reported as part of the fair value gain or loss.

### 21. Borrowing costs

Interest costs are charged against income without restriction. No borrowing costs have been capitalised.

## 1. Segmental analysis

### **General business**

Gross premiums written and gross premiums earned by class of business

	Group			
	Gross premiums		Gross p	remiums
	,	vritten	ear	ned
	2002	2001	2002	2001
	Lm	Lm	Lm	Lm
Direct insurance				
Motor (third party liability)	16,368,466	10,965,765	15,499,986	9,687,603
Motor (other classes)	6,402,019	5,590,319	6,152,498	5,276,285
Fire and other damage to property	3,185,359	2,913,412	2,956,725	2,605,558
Other classes	5,014,486	3,993,322	4,666,698	3,718,249
	30,970,330	23,462,818	29,275,907	21,287,695
Reinsurance acceptances				
Motor (other classes)	(404)	70.732	(404)	70,732
Fire and other damage to property	135,683	304,110	135,683	304,110
Other classes	1,680	6,119	1,680	6,119
	31,107,289	23,843,779	29,412,866	21,668,656

37% (2001: 45%) of gross premiums written on direct general insurance business emanate from contracts concluded in or from Malta, 59% (2001: 50%) emanate from contracts concluded in or from Italy and 4% (2001: 5%) emanate from contracts concluded in or from Gibraltar.

### Gross claims incurred, gross operating expenses and reinsurance balance by class of business

			G	roup		
	Gross	s claims	Gross	operating	Reinsurance balance	
	inc	urred	ex	penses		
	2002	2001	2002	2001	2002	2001
	Lm	Lm	Lm	Lm	Lm	Lm
Direct insurance						
Motor (third party liability)	15,016,834	11,209,515	2,534,691	1,999,972	(766,411)	(2,194,555)
Motor (other classes)	4,554,833	4,085,369	1,543,103	1,286,812	(43,910)	(245,753)
Fire and other					` ' '	` ' '
damage to property	1,287,527	1,361,093	868,141	767,405	724,474	331,922
Other classes	2,432,289	1,653,109	1,277,979	910,987	228,335	279,693
	23,291,483	18,309,086	6,223,914	4,965,176	142,488	(1,828,693)
Reinsurance acceptances						
Motor (other classes)	(30,955)	30,363	512	23,127	28,336	23,826
Fire and other	(,,	,		,	,	,
damage to property	(492,447)	1,594,418	36,136	173,088	415,738	(1,196,731)
Other classes	(2,341)	8,685	(2,480)	2,080	9,876	(14,070)
Other classes			(2,100)	2,000		(11,010)
	22,765,740	19,942,552	6,258,082	5,163,471	596,438	(3,015,668)

## 1. Segmental analysis - continued

General business - continued

Gross premiums written and gross premiums earned by class of business

	Company				
	Gross premiums		Gross 1	premiums	
	7	vritten	earned		
	2002	2001	2002	2001	
	Lm	Lm	Lm	Lm	
Direct insurance					
Motor (third party liability)	1,999,029	1,687,760	1,928,963	1,596,662	
Motor (other classes)	4,540,504	4,254,818	4,381,361	4,025,102	
Fire and other damage to property	2,631,695	2,594,094	2,515,492	2,337,133	
Other classes	3,352,156	3,079,338	3,197,146	2,913,774	
	12,523,384	11,616,010	12,022,962	10,872,671	
Reinsurance acceptances					
Motor (other classes)	89,756	137,768	89,756	137,768	
Fire and other damage to property	194,728	339,577	194,728	339,577	
Other classes	262,595	162,238	262,595	162,238	
	13,070,463	12,255,593	12,570,041	11,512,254	

89% (2001: 90%) of gross premiums written on direct general insurance business emanate from contracts concluded in or from Malta. The balance emanates from contracts concluded in or from Gibraltar.

### Gross claims incurred, gross operating expenses and reinsurance balance by class of business

	Company						
	Gross claims		Gross	s operating	Reinsurance		
	i	ncurred	e	xpenses	balance		
	2002	2001	2002	2001	2002	2001	
	Lm	Lm	Lm	Lm	Lm	Lm	
Direct insurance							
Motor (third party liability)	1,850,455	1,495,514	481,029	423,778	(90,764)	(131,945)	
Motor (other classes)	4,213,719	3,791,920	1,092,587	1,059,928	(193,854)	(355,925)	
Fire and other							
damage to property	896,887	1,232,635	706,793	713,157	826,468	325,653	
Other classes	1,980,916	1,459,562	801,242	755,694	192,946	272,275	
						<del></del> _	
	8,941,977	7,979,631	3,081,651	2,952,557	734,796	110,058	
Reinsurance acceptances							
Motor (other classes)	(10,859)	66,064	59,961	54,467	28,336	23,826	
Fire and other							
damage to property	(420,537)	1,610,079	48,465	190,247	401,057	(1,194,089)	
Other classes	112,734	81,786	146,982	75,776	24,557	(4,748)	
	8,623,315	9,737,560	3,337,059	3.273.047	1.188.746	(1,064,953)	
	0,020,010	0,101,000	0,007,000	0,210,011	1,100,710	(1,001,000)	

## 1. Segmental analysis - continued

### General business - continued

The reinsurance balance represents the charge/(credit) to the technical account arising from the aggregate of all items relating to reinsurance outwards.

### Long term business

	Group 2002 Lm	and Company 2001 Lm
Gross premiums written		
Direct insurance	601,178	470,316
Reinsurance inwards	7,631	12,663
	608,809	482,979

Gross premiums written by way of direct business of insurance relate to periodic premiums under group contracts. All long term contracts of insurance are concluded in or from Malta.

### Analysis by geographic area

The Group is organised into three continuing geographic segments Malta, Italy and Gibraltar, and London that is being presented as a discontinuing segment. These segments, which are based on internal management accounts, are all principally involved in the business of general insurance.

	Group			
	Gross written		Profit/(loss)	
	pre	emiums	before	taxation
	2002	2001	2002	2001
	Lm	Lm	Lm	Lm
Continuing operations				
Malta	11,749,511	11,088,141	71,464	1,323,026
Italy	18,446,946	11,846,808	1,046,245	262,459
Gibraltar	1,379,051	1,128,756	147,404	92,324
Total continuing operations	31,575,508	24,063,705	1,265,113	1,677,809
<b>Discontinuing operation</b> (see note 2)				
Malta	(1,138)	37,580	7,681	61,036
London branch	141,728	225,473	(7,681)	(331,531)
Total discontinuing operation	140,590	263,053	-	(270,495)
Total for the year	31,716,098	24,326,758	1,265,113	1,407,314

## 1. Segmental analysis - continued

Analysis by geographic area - continued

### Segment assets and liabilities

Segment assets include all operating assets used by a segment and consist principally of investments, reinsurers' share of technical provisions and debtors, net of provisions. Segment liabilities comprise operating liabilities including mainly technical provisions. Segment liabilities for the London and Gibraltar branch mainly comprise insurance technical provisions, and are principally backed by investments managed from Malta (the home country of the parent company).

The Group's assets and liabilities are all managed from Malta except for:

- (a) Assets of Lm35,839,930 (2001: Lm25,792,121) and liabilities of Lm30,644,537 (2001: Lm21,676,703) that are held by the Group's subsidiary in Italy.
- (b) Net technical provisions of Lm1,497,629 (2001: Lm2,403,187) that relate to the Group's London branch operation. These technical provisions are backed by net assets of Lm303,896 (2001: Lm784,420) held by the branch and by Lm2,467,396 (2001: Lm2,355,143) worth of investments managed from Malta.
- (c) Net technical provisions of Lm983,056 (2001: Lm738,487) that relate to the Group's agency in Gibraltar. These technical provisions are backed by Lm983,056 (2001: Lm738,487) worth of investments managed from Malta.

Net technical provisions relating to discontinuing operations amount to:

	Group ar	nd Company
	2002	2001
	Lm	Lm
Malta	211,404	301,230
London	1,497,629	2,403,187
	1,709,033	2,704,417

#### Other information

				Grou	ıp			
		20	002		_	2001		
	Malta	London	Italy	Total	Malta	London	Italy	Total
	Lm	Lm	Lm	Lm	Lm	Lm	Lm	Lm
Share of profit before tax								
of participating interest	250,843	-	-	250,843	124,631	-	-	124,631
Capital expenditure	156,280	-	137,654	293,934	95,703	-	29,523	125,226
Depreciation								
<ul> <li>investment property</li> </ul>	25,547	-	2,167	27,714	18,923	-	6,218	25,141
Depreciation								
<ul> <li>- tangible assets</li> </ul>	90,369	14,505	38,053	142,927	93,342	19,921	26,420	139,683
Impairment charge	245,000	-	-	245,000	-	-	-	-
Other non-cash expenses	12,308	150,837	246,739	409,884	12,308	30,329	57,174	99,811

Capital expenditure comprises additions to tangible assets.

## 2. Discontinuing operation

In October 2000, the Group publicly announced its intention to cease accepting international reinsurance business, which was mainly written from its London branch. This is being reported in these financial statements as a discontinuing operation and mainly relates to property reinsurance business, which the Company ceased writing as from 1 November 2000.

	Group an	a company
	2002	2001
	Lm	Lm
Earned premiums, net of reinsurance	162,168	131,170
Allocated investment return transferred from the non-technical account	(25,168)	22,361
Claims incurred, net of reinsurance	44,463	(234,983)
Net operating expenses	(30,626)	(158,714)
Balance on the technical account for general fund business in respect of		
discontinuing operation	150,837	(240,166)
Operating cash flows	(804,900)	(2,373,864)

In addition, a provision of Lm150,837 (2001: Lm30,329) has been made for estimated costs of running-off the Company's international reinsurance business (see note 27).

The run-off deviation experienced during the year in respect of provisions made in prior years for claims outstanding on international reinsurance acceptances was as follows:

	Group an	d Company
	2002	2001
	Lm	Lm
Gross run-off incurred	(464,967)	1,562,029
Reinsurers' share	420,504	(1,327,046)
(Favourable)/adverse run-off, net of reinsurance	(44,463)	234,983

## 3. Net operating expenses

	G	roup	Co	Company	
	2002 Lm	2001 Lm	2002 Lm	2001 Lm	
Acquisition costs Change in deferred acquisition costs,	5,091,465	4,290,802	3,031,713	3,038,057	
net of reinsurance	(63,618)	(345,458)	(63,618)	(345,458)	
Administrative expenses Reinsurance commissions and	1,336,778	1,146,559	475,531	508,879	
profit participation	(1,761,572)	(2,495,866)	(1,462,013)	(2,281,717)	
	4,603,053	2,596,037	1,981,613	919,761	
Allocated to:					
Annual general business	4,498,008	2,365,416	1,655,328	566,947	
Fund general business	31,756	171,919	252,996	294,112	
Long term business	73,289	58,702	73,289	58,702	
	4,603,053	2,596,037	1,981,613	919,761	

Total commissions for direct business accounted for in the financial period amounted to Lm4.833.410 (2001: Lm3.749.133) in the Group's technical result and Lm2.552.419 (2001: Lm2.374.194) in the Company's technical result.

## 4. Investment return

. mvesiment return	Group		Company	
	2002	2001	2002	2001
	Lm	Lm	Lm	Lm
<b>Investment income</b> Share of group undertakings' profit before tax			716,581	211,960
Share of participating interest's profit before tax	250,843	124,631	250,843	124,631
Income from investment property	266,748	341,710	187,908	254,540
Interest receivable from group undertakings	-	-	44,034	38,790
Other interest receivable from other investments	1,496,105	1,400,409	609,544	689,928
Other income from other investments	150,858	104,151	91,806	83,489
Gains on the realisation of investment property Gains on the realisation of other investments	270,338	1,209,877	270,338	1,209,877
Gains on the realisation of other investments	413,998	-	111,582	-
	2,848,890	3,180,778	2,282,636	2,613,215
Investment expenses and charges Direct operating expenses arising from investment property that generated rental income Interest expense Other investment expenses Losses on the realisation of other investments Provision for impairment	46,609 109,838 242,054 11,029 245,000	70,493 90,726 204,169 136,380	39,788 95,642 193,124 9,362 245,000	59,900 83,167 156,784 166,666
	654,530	501,768	582,916	466,517
Total investment return	2,194,360	2,679,010	1,699,720	2,146,698
Analysed between:				
Allocated investment return transferred to the				
general business technical account	1,240,154	1,206,693	354,902	747,617
Investment return included in the non-technical account	920,544	1,219,318	1,311,156	1,146,082
Allocated against provision for loss on discontinuing operation (note 27)	33,662	252,999	33,662	252,999
	0.404.000	0.000.010	4 000 755	0.440.655
	2,194,360	2,679,010	1,699,720	2,146,698

### 5. Other income

	2002 Lm	Group 2001 Lm	2002 Lm	<b>mpany</b> 2001 Lm
Management fees Other income	395,378 60,136	210,268 105,694	- -	203,949
	455,514	315,962	-	203,949

## 6. Operating profit on ordinary activities before tax

Operating profit on ordinary activities before tax is stated after charging:

	(	Group	Company	
	2002	2001	2002	2001
	Lm	Lm	Lm	Lm
Staff costs (note 7)	1,565,961	1,324,593	423,187	722,273
Auditors' remuneration	40,455	34,829	11,500	11,500
Amortisation of goodwill Depreciation:	12,308	12,308	12,308	12,308
- investment property (note 12)	27,714	25,141	22,190	18,923
- tangible assets (note 20)	142,927	139,683	90,886	108,940
Exchange losses	105,698	43,020	105,698	43,020

## 7. Staff costs

	Group		Company	
	2002	2001	2002	2001
	Lm	Lm	Lm	Lm
Salaries	1,346,961	1,127,998	428,803	698,485
Social security costs	241,150	212,559	26,751	51,655
Provision for contracted pension obligations	27,807	23,806	17,590	11,903
	1,615,918	1,364,363	473,144	762,043

The above staff costs include Lm49,957 (2001: Lm39,770) which had already been provided for in the previous year.

The average number of persons employed during the year was:

	Gra	oup	Comp	pany
	2002	2001	2002	2001
Managerial	31	31	13	26
Technical	48	42	27	26
Administrative	43	44	3	30
	122	117	43	82

As a result of a re-organisation of the functions within the Group, staff previously employed with Middlesea Insurance p.l.c. have been transferred to a subsidiary undertaking. This explains the decrease in staff costs for the Company in 2002.

## 8. Tax on profit on ordinary activities

	Group		Company	
	2002	2001	2002	2001
	Lm	Lm	Lm	Lm
Current tax expense	16,039	42,107	-	-
Share of group undertakings' taxation	-	-	(231,963)	17,116
Share of participating interest's taxation	8,592	(10,184)	8,592	(10,184)
Deferred tax credit (note 27)	(545,701)	(187,498)	(168,176)	(167,920)
Tax credit	(521,070)	(155,575)	(391,547)	(160,988)

The tax on the Group's and Company's profit before tax differs from the theoretical amount that would arise using the basic tax rate as follows:-

o .	Group		Company	
	2002 Lm	2001 Lm	2002 Lm	2001 Lm
Profit on ordinary activities before tax	1,265,113	1,407,314	748,916	1,262,334
Tax on ordinary profit at 35% Adjusted for tax effect of:	442,790	492,560	262,121	441,817
Dividends received from untaxed income	(2,411)	(2,993)	(2,411)	(2,993)
Exempt income Tax effect of differences arising from	(184,821)	(558,005)	(182,507)	(556,695)
Section 15 of the Income Tax Act Temporary differences attributable to	(146,865)	(14,993)	(146,865)	(14,993)
deferred tax asset not previously recognised	(626,622)	(90,997)	(320,755)	(46,977)
Adjustments regarding previous years	(3,978)	9,365	(3,978)	9,365
Other	837	9,488	2,848	9,488
Tax credit	(521,070)	(155,575)	(391,547)	(160,988)

As at 31 December, the Group had tax losses available for carry forward against future taxable income, which relate to the Italian subsidiary Progress Assicurazioni SpA. According to Italian tax legislation, losses may be carried forward for up to five years and the expiry of the tax effect of these losses is summarised as follows:

•	2002 Lm	2001 Lm
Within one year Within two and five years	262,745	143,219 483,403
	262,745	626,622

Deferred income tax assets are recognised for tax losses carried forward to the extent that realisation of the related tax benefit through future taxable profits is probable. The deferred tax asset of Lm626,622 on the above unutilised tax credits was not recognised at 31 December 2001.

During the year, tax losses having a tax effect of Lm363,877, were absorbed against taxable profits. The directors have re-assessed the probability of realisation of the remaining unutilised tax losses in the light of the favourable results for the subsidiary undertaking in 2002, and the consideration of future profit projections. On this basis, a deferred tax asset of Lm262,745 has been recognised in respect of unabsorbed tax losses carried forward as at 31 December 2002.

### 9. Directors' emoluments

	Group		Company	
	2002	2001	2002	2001
	Lm	Lm	Lm	Lm
Contracted emoluments paid to management	42,485	38,714	42,485	38,714
Directors' fees	13,000	-	13,000	-
	55,485	38,714	55,485	38,714

The Company has paid insurance premiums of Lm4,164 (2001: Lm3,490) during the year in respect of insurance cover in favour of its directors. Furthermore, provisions have been made (Group: 2002 - Lm27,807 and 2001 - Lm23,806, Company: 2002 - Lm17,590 and 2001 - Lm11,903) in respect of contracted pension obligations.

## 10. Earnings per share

Earnings per share is based on the net profit for the year divided by the weighted average number of ordinary shares in issue during the year.

	Group		Company	
	2002	2001	2002	2001
Net profit attributable to shareholders	Lm1,140,463	Lm1,423,322	Lm1,140,463	Lm1,423,322
Weighted average number of ordinary shares in issue	12,500,000	12,500,000	12,500,000	12,500,000
Earnings per share	9.1c	11.4c	9.1c	11.4c

### 11. Dividends

At the forthcoming Annual General Meeting, a dividend in respect of 2002 of 7.0 cents per share (gross) amounting to Lm568,750 (net) is to be proposed. These financial statements do not reflect this dividend payable, which will be accounted for in shareholders' equity as an appropriation of retained earnings in the year ending 31 December 2003. The net dividends declared after the financial year end in respect of 2001 and 2000 were Lm568,750 (gross 7c per share) and Lm552,500 (gross 6.8c per share) respectively.

## 12. Land and buildings - investment property

	Group	Company
Year ended 31 December 2002	Lm	Lm
Opening net book amount	3,770,729	2,872,872
Additions	3,676	3,676
Disposals	(268,025)	(268,025)
Depreciation	(27,714)	(22,190)
Depreciation released on disposals	32,480	32,480
Currency translation differences	7,031	-
Closing net book amount	3,518,177	2,618,813
At 31 December 2002		
Cost	3,602,263	2,695,561
Depreciation	(88,490)	(76,748)
Translation reserve	4,404	-
Net book amount	3,518,177	2,618,813
Year ended 31 December 2001		
Opening net book amount	2,873,405	1,966,703
Additions	1,735,797	1,735,797
Disposals	(930, 176)	(930, 176)
Depreciation	(25,141)	(18,923)
Depreciation released on disposals	119,471	119,471
Currency translation differences	(2,627)	-
Closing net book amount	3,770,729	2,872,872
At 31 December 2001		
Cost	3,866,612	2,959,910
Depreciation	(93,256)	(87,038)
Translation reserve	(2,627)	-
Net book amount	3,770,729	2,872,872

The fair value of land and buildings at the balance sheet date amounted to Lm3,996,351(2001;Lm4,458,432)for the Group and Lm3,098,416 (2001: Lm3,551,730) for the Company. The fair value is the open market value as determined by independent professionally qualified valuers.

## 13. Investments in group undertakings

	<b>Company</b> Lm
Year ended 31 December 2002 Opening net book amount Share of group undertakings' profits and reserves Currency translation differences (note 23)	2,930,186 590,348 94,670
Closing net book amount	3,615,204
At 31 December 2002 Cost Share of group undertakings' profits and reserves Translation reserve  Net book amount	2,623,784 930,654 60,766 3,615,204
Year ended 31 December 2001 Opening net book amount Share of group undertakings' profits and reserves Currency translation differences	3,103,727 (139,637) (33,904)
Closing net book amount	2,930,186
At 31 December 2001 Cost Share of group undertakings' profits and reserves Translation reserve  Net book amount	2,623,784 340,306 (33,904) 2,930,186
not book unount	2,000,100

The principal group undertakings at 31 December are shown below:

Group undertakings	Registered office	Class of shares held	Percentage of shares held 2002	Percentage of shares held 2001
Euro Globe Limited	Middle Sea House Floriana	Ordinary shares	-	100%
Euro Globe Holdings Limited	Middle Sea House Floriana	Ordinary shares	100%	-
Euro Globe Services Limited	Middle Sea House Floriana	Ordinary shares	100%	-
Church Wharf Properties Limited	Middle Sea House Floriana	Ordinary shares	75.5%	75.5%
International Insurance Management Services Limited	Middle Sea House Floriana	Ordinary shares	100%	100%
International Insurance Management Services (Offshore) Limited (in liquidation)	Middle Sea House Floriana	Ordinary shares	100%	100%
Malta International Training Centre Limited	Europa Centre Floriana	Ordinary shares	60%	60%
Progress Assicurazioni S.p.A.	Piazza A. Gentile Palermo	Ordinary shares	51%	51%

By virtue of an extraordinary resolution dated 22 April 2002, it was resolved that Euro Globe Limited be divided in terms of Section 374 of the Companies Act, 1995. The division became effective on 15 October 2002. Upon division, all its assets, liabilities and obligations were transferred to Euro Globe Services Limited and Euro Globe Holdings Limited.

## 14. Investment in participating interest

	<b>Group and Company</b> Lm
Year ended 31 December 2002	
Opening net book amount	6,799,697
Share of participating interest's profits and reserves	920,822
Closing net book amount	7,720,519
At 31 December 2002	
Cost	782,540
Share of participating interest's profits and reserves	6,937,979
Net book amount	7,720,519
Year ended 31 December 2001	
Opening net book amount	6,988,797
Addition	510,000
Group's share of profit arising on sale of investment property to participating inte	rest (1,078,960)
Share of participating interest's profits and reserves	379,860
Closing net book amount	6,799,697
At 31 December 2001	
Cost	782,540
Share of participating interest's profits and reserves	6,017,157
Net book amount	6,799,697

The participating interest at 31 December is shown below:

Participating interest	Registered office	Class of shares held	Percentage of shares held 2002	Percentage of shares held 2001
Middlesea Valletta Life Assurance Company Limited	Middle Sea House Floriana	Ordinary shares	51%	51%

## 14. Investment in participating interest - continued

Middlesea Insurance p.l.c. is entitled in terms of the Articles of Association of Middlesea Valletta Life Assurance Company Limited (MSV) to elect four out of eight directors and no shareholder is in a position to exercise a dominant influence on the financial and operating policies of this company. Accordingly, MSV has been excluded from consolidation in terms of Section 170(4)(a) of the Companies Act, 1995 and has been accounted for as a participating interest.

A summary of the audited balance sheet at 31 December 2002 of Middlesea Valletta Life Assurance  $Company \ \tilde{L}imited, \ which \ represents \ a \ significant \ investment \ to \ the \ Group, \ is \ set \ out \ below:$ 

	2002	2001
	Lm	Lm
Investments	95,611,584	80,118,510
Value of in-force business	10,790,000	9,500,000
Tangible fixed assets	463,859	492,614
Assets held to cover linked liabilities	3,104,079	3,228,633
Net current assets	2,263,288	3,617,058
Technical provisions	(95,634,664)	(81,032,025)
Deferred taxation	1,053,263	(10,896)
Shareholders' funds	17,651,409	15,913,894
51% thereof relating to Group Less: amounts arising on the transfer of individual life assurance	9,002,219	8,116,086
business to Middlesea Valletta Life Assurance Company Limited in 1994, not recognised in the consolidated balance sheet	(190,400)	(217,600)
Less: Group's share of the profit arising on the sale of investment property to Middlesea Valletta Life Assurance Company Limited	(1,078,960)	(1,078,960)
Amount at which the Group's investment is carried in the		
balance sheet	7,732,859	6,819,526

The profit after tax earned by Middlesea Valletta Life Assurance Company Limited for the year ended 31 December 2002 was Lm490,312 (2001:Lm300,253).

## 15. Other financial assets - held-to-maturity

Groui	1
ui vui	,

		Quoted fixed income debt securities
Year ended 31 December 2002 Opening net book amount Amortisation		3,360,767 33,664
Currency translation differences		153,024
Closing net book amount		3,547,455
At 31 December 2002 Amortised cost		3,448,895
Translation reserve		98,560
Net book amount		3,547,455
Year ended 31 December 2001 Opening net book amount		3,384,800
Amortisation		30,431
Currency translation differences		(54,464)
Closing net book amount		3,360,767
At 31 December 2001 Amortised cost		3,415,231
Translation reserve		(54,464)
Net book amount	_	3,360,767
Maturity of fixed income debt securities:		
	2002 Lm	2001 Lm
Over 5 years	3,547,455	3,360,767
Weighted average effective interest rate	6.3%	6.4%

## 16. Other financial investments - deposits with banks or credit institutions

	Group		C	ompany
	2002	2001	2002	2001
	Lm	Lm	Lm	Lm
Deposits with banks or credit institutions	4,995,184	2,575,623	3,151,701	1,649,258

Maturity of deposits with banks or credit institutions:

	Group		Co	mpany
	2002	2001	2002	2001
	Lm	Lm	Lm	Lm
Within 3 months	4,130,015	1,707,712	2,286,532	781,347
Within 1 year but exceeding 3 months	115,169	117,911	115,169	117,911
Between 1 and 2 years	750,000	750,000	750,000	750,000
	4,995,184	2,575,623	3,151,701	1,649,258

The above deposits earn interest as follows:

	Group		Co	mpany
	2002	2001	2002	2001
	Lm	Lm	Lm	Lm
At floating rates	3,997,727	1,048,273	2,191,207	1,013,273
At fixed rates	997,457	1,527,350	960,494	635,985
	4,995,184	2,575,623	3,151,701	1,649,258
Weighted average effective interest rate	3.4%	4.6%	3.8%	5.1%

The above financial assets of the Group and the Company include pledged investments amounting to Lm750,000 (2001: Lm750,000).

# 17. Other financial assets - other originated loans and receivables

## Group

	Quoted fixed		Unquoted	
	income debt	Treasury	fixed income	
	securities	bills	securities	Total
	Lm	Lm	Lm	Lm
Year ended 31 December 2002				
Opening net book amount	2,838,530	1,337,565	100,000	4,276,095
Additions	391,744	377,641	-	769,385
Disposals	(503,985)	(1,375,006)	-	(1,878,991)
Currency translation difference	-	37,441	-	37,441
Amortisation	74	-	-	74
Closing net book amount	2,726,363	377,641	100,000	3,204,004
Year ended 31 December 2001				
Opening net book amount	2,501,110	366,000	100,000	2,967,110
Additions	387,420	2,692,295	-	3,079,715
Disposals	(50,000)	(1,719,000)	-	(1,769,000)
Amortisation	· · · · · · · ·	(1,730)	-	(1,730)
Closing net book amount	2,838,530	1,337,565	100,000	4,276,095
Maturity of fixed income debt securities ar	nd treasury bills:			
			2002	2001
			Lm	Lm
				LIII
Within 3 months			443,041	1,337,565
			443,041 531,600	
Within 3 months Between 2 and 5 years Over 5 years			· · · · · · · · · · · · · · · · · · ·	1,337,565
Between 2 and 5 years			531,600	1,337,565 417,000

## 17. Other financial assets - other originated loans and receivables - continued

## **Company**

	Ouoted fixed ncome debt securities Lm	Treasury bills Lm	Unquoted fixed income securities Lm	Total Lm
Opening net book amount	2,435,830	515,270	100,000	3,051,100
Additions	391,744	377,641	-	769,385
Disposals	(503,985)	(515,270)	-	(1,019,255)
Amortisation	74	-	-	74
Closing net book amount	2,323,663	377,641	100,000	2,801,304
Year ended 31 December 2001				
Opening net book amount	2,198,411	311,000	100,000	2,609,411
Additions	237,419	1,870,000	-	2,107,419
Disposals	-	(1,664,000)	-	(1,664,000)
Amortisation	-	(1,730)	-	(1,730)
Closing net book amount	2,435,830	515,270	100,000	3,051,100
Maturity of fixed income debt securities and tree	asury bills:		0000	0004
			2002 Lm	2001 Lm
Within one year			410,341	515,269
Between 2 and 5 years			511,600	364,301
Over 5 years			1,879,363	2,171,530
			2,801,304	3,051,100
Weighted average effective interest rate			6.6%	6.5%

The above financial assets of the Group and Company include pledged investments amounting to Lm1,362,990 (2001: Lm1,362,990).

## 18. Other financial investments - available-for-sale

Group

	Quoted shares,			
	variable yield	Quoted fixed	Unquoted	
secui	rities and units	income debt	shares	
	in unit trusts	securities	& securities	Total
	Lm	Lm	Lm	Lm
Year ended 31 December 2002				
Opening net book amount	5,277,766	14,317,726	920,081	20,515,573
Additions	182,333	16,807,591	-	16,989,924
Disposals	(254,957)	(11,720,048)	(1,021)	(11,976,026)
Amortisation	-	(44,636)	-	(44,636)
Net (losses)/gains from changes in fair value	(1,451,466)	312,318	(2,013)	(1,141,161)
Transfer to net profit on realisation of investment		(176,403)	765	(123,929)
Currency translation differences	40,648	324,715	1,261	366,624
Closing net book amount	3,846,033	19,821,263	919,073	24,586,369
At 31 December 2002				
Cost	6,141,012	19,270,952	156,088	25,568,052
Revaluation reserve	(2,076,030)	358,831	762,538	(954,661)
Provision for impairment	(245,000)	-	-	(245,000)
Translation reserve	26,051	191,480	447	217,978
Net book amount	3,846,033	19,821,263	919,073	24,586,369
Year ended 31 December 2001				
Opening net book amount	5,758,517	16,740,725	1,107,515	23,606,757
Additions	2,513,905	4,512,040	2,762	7,028,707
Disposals	(1,372,447)	(6,906,612)	(24,853)	(8,303,912)
Amortisation	(1,572,447)	(5,614)	(24,000)	(5,614)
Net (losses)/gains from changes in fair value	(1,747,773)	132,716	(164,529)	(1,779,586)
Transfer to net profit on realisation of investn		(22,294)	(101,020)	117,867
Currency translation differences	(14,597)	(133,235)	(814)	(148,646)
Closing net book amount	5,277,766	14,317,726	920,081	20,515,573
			·	
At 31 December 2001				
Cost	6,213,636	14,228,045	157,109	20,598,790
Revaluation reserve	(921,273)	222,916	763,786	65,429
Translation reserve	(14,597)	(133,235)	(814)	(148,646)
Net book amount	5,277,766	14,317,726	920,081	20,515,573

## 18. Other financial investments - available-for-sale - continued

			Quoted shares,	<b>Company</b> Qu
quoted		Quoted fixed	variable yield	
shares		income debt	rities and units	
curities Total Lm Lm		securities	in unit trusts Lm	Ì
LIII LIII	Lm Lm	LIII	LIII	
				Year ended 31 December 2002
	,186,232 892,140	7,186,232	4,097,685	Opening net book amount
- 3,332,152		3,149,887	182,265	Additions
- (4,127,443)		(3,874,375)	(253,068)	Disposals
- (3,781) (2,013) (774,244)	(3,781) - 227,062 (2,013)		(999,293)	Amortisation Net (losses)/gains from changes in fair value
- 14,081	(37,628)			Transfer to net profit on realisation of investmen
	, ,	, ,		1
90,127 10,616,822	647,397 890,127	6,647,397	3,079,298	Closing net book amount
				At 31 December 2002
127,589 11,149,648	,375,426 127,589	6,375,426	4,646,633	Cost
	271,971 762,538	271,971	(1,322,335)	Revaluation reserve
- (245,000)		-	(245,000)	Provision for impairment
890,127 10,616,822	,647,397 890,127	6,647,397	3,079,298	Net book amount
				Year ended 31 December 2001
		8,460,633	4,378,395	Opening net book amount
- 4,592,117		2,909,594	1,682,523	Additions
- (5,143,459) - 4,930	,256,797) - 4,930 -	(4,256,797)	(886,662)	Disposals Amortisation
	72,058 (164,529)		(1,216,104)	Net (losses)/gains from changes in fair value
- 135,347	(4,186)			Transfer to net profit on realisation of investmen
892,140 12,176,057	,186,232 892,140	7,186,232	4,097,685	Closing net book amount
				At 31 December 2001
		7,103,695	4,717,436	Cost Revaluation reserve
764,551 227,337	82,537 764,551	02,337	(619,751)	nevaluation reserve
892,140 12,176,057	,186,232 892,140	7,186,232	4,097,685	Net book amount
				Maturity of fixed income debt securities:
<b>Company</b> 2002 2001	2001 <b>2002</b>	<b>Group</b> 2001	2002	
Lm Lm		_	Lm	
<b>58,112</b> 246,480	246,480 <b>158,112</b>	246,480	4,405,158	Within one year
		1,335,600	9,184,020	Between 1 and 2 years
		7,210,021	2,385,113	Between 2 and 5 years
<b>46,972</b> 4,026,672	,525,625 <b>3,846,972</b>	5,525,625	3,846,972	Over 5 years
<b>47,397</b> 7,186,232	,317,726 <b>6,647,397</b>	14,317,726	19,821,263	
<b>4.6%</b> 4.9%	5.0% <b>4.6%</b>	5.0%	3.8%	Weighted average effective interest rate

The above financial assets include pledged investments amounting to Lm541,197 (2001:Lm541,197) for the Group and Lm386,660 (2001: Lm386,660) for the Company.

## 19. Reinsurers' share of technical provisions

Recoveries on claims outstanding from reinsurers include an amount of Lm2,391,675 (2001: Lm1,410,000) that is recoverable from Corporacion Mapfre Compania Internacional De Reaseguros S.A. under reinsurance arrangements entered into upon the acquisition of a 51% shareholding in Mapfre Progress S.p.A. on 29 September 2000. In terms of these arrangements, Corporacion Mapfre Compania Internacional De Reaseguros S.A. agreed to meet the run-off cost of all risks incepted prior to the date of acquisition.

# **20. Tangible assets Group**

Group	Buildings & leasehold improvements Lm	Office furniture & equipment Lm	Property furniture & fittings Lm	Motor vehicles Lm	Total Lm
Year ended 31 December 2002 Opening net book amount Additions Disposals	788,404 44,403	275,848 242,417 (53,056)	15,186 (48,325)	14,203 7,114 (4,732)	1,093,641 293,934 (106,113)
Depreciation charge Depreciation released on disposals Currency translation differences	(15,937) - 25,758	(119,135) 31,258 1,879	(2,203) 42,096	(5,652) 4,732 3	(142,927) 78,086 27,640
Closing net book amount	842,628	379,211	6,754	15,668	1,244,261
At 31 December 2002 Cost Accumulated depreciation Translation reserve	981,325 (155,099) 16,402	1,448,963 (1,071,113) 1,361	35,380 (28,626)	101,864 (86,199) 3	2,567,532 (1,341,037) 17,766
Net book amount	842,628	379,211	6,754	15,668	1,244,261
At 31 December 2001 Cost Accumulated depreciation Translation reserve	936,922 (139,162) (9,356)	1,259,602 (983,236) (518)	83,705 (68,519)		2,379,711 (1,276,196) (9,874)
Net book amount	788,404	275,848	15,186	14,203	1,093,641
Company	Leasehold improvements Lm	Office furniture & equipment Lm	Property furniture & fittings Lm	Motor vehicles Lm	Total Lm
Year ended 31 December 2002 Opening net book amount Additions Disposals Depreciation charge	222,736 44,403 - (9,207)	221,341 56,240 (53,056) (76,256)	15,186 (48,325) (2,203)	6,975 - - (3,220)	466,238 100,643 (101,381) (90,886)
Depreciation released on disposals	-	31,258	42,096	-	73,354
Closing net book amount	257,932	179,527	6,754	3,755	447,968
At 31 December 2002 Cost Accumulated depreciation	398,229 (140,297)	1,155,877 (976,350)	35,380 (28,626)	88,347 (84,592)	1,677,833 (1,229,865)
Net book amount	257,932	179,527	6,754	3,755	447,968
At 31 December 2001 Cost Accumulated depreciation	353,826 (131,090)	1,152,693 (931,352)	83,705 (68,519)	88,347 (81,372)	1,678,571 (1,212,333)
Net book amount	222,736	221,341	15,186	6,975	466,238

Group and Company

## 21. Share capital

	droup and company	
	2002	2001
	Lm	Lm
Authorised		
30,000,000 Ordinary shares of 50 cents each	15,000,000	15,000,000
Issued and fully paid		
12,500,000 Ordinary shares of 50 cents each	6,250,000	6,250,000
12,000,000 Cramary Shares of 00 Cents Caer	3,200,000	0,200,000

### 22. Revaluation reserve

	Group		Comp	
	2002	2001	2002	2001
	Lm	Lm	Lm	Lm
Balance at 1 January before taxation	1,319,057	2,903,021	1,319,057	2,903,021
Net losses from changes in fair value Transfer to net profit on realisation of	(1,005,759)	(1,634,143)	(774,244)	(1,308,575)
investments	(56,694)	126,434	14,081	135,347
Losses transferred to net profit due to impairment	245,000	-	245,000	-
Share of group undertakings' reserves	-	-	(301,849)	(334,481)
Share of participating interest's reserves	5,371	(76,255)	5,371	(76,255)
Balance at 31 December before taxation	506,975	1,319,057	507,416	1,319,057
Deferred taxation	259,234	67,298	258,793	67,298
Balance at 31 December	766,209	1,386,355	766,209	1,386,355

This reserve is not a distributable reserve.

## 23. Other reserves

## **Group and Company**

	Value of in-force business Lm	Translation reserve Lm	Total Lm
Balance at 1 January 2002 Share of participating interest's reserves Exchange differences arising on retranslation	3,493,500 657,900	(33,904)	3,459,596 657,900
of foreign subsidiary		94,670	94,670
Balance at 31 December 2002	4,151,400	60,766	4,212,166
Balance at 1 January 2001 Share of participating interest's reserves Exchange differences arising on retranslation	3,172,200 321,300	- -	3,172,200 321,300
of foreign subsidiary	-	(33,904)	(33,904)
Balance at 31 December 2001	3,493,500	(33,904)	3,459,596

The above reserves are not distributable reserves.

## 24. Minority interests

	Group	
	2002	2001
	Lm	Lm
Balance at 1 January	2,056,577	2,070,193
Share of net profit of group undertakings	645,720	139,567
Share of movement in reserves of group undertakings	(202,633)	(145,006)
Currency translation differences	91,982	(32,553)
Dividends paid	(14,700)	-
Amount arising on dilution of shareholding in group undertaking	-	24,376
Balance at 31 December	2,576,946	2,056,577

## 25. Long term business provision

The balance on the long term business provision has been certified by approved actuaries as being sufficient to meet liabilities at 31 December 2002. The net assets representing this long term business provision, which are included under the respective headings in the Group's overall balance sheet, are as

	Group and Company		
	2002	2001	
	Lm	Lm	
Investments	649,069	669,142	
Debtors	105,855	102,725	
Cash at bank and in hand	127,093	67,147	
Claims outstanding	(48,404)	(39,029)	
Creditors	(704,387)	(681,734)	
Revaluation reserve	14,275	(6,119)	
Long term business provision, net of reinsurance	143,501	112,132	

## 26. Equalisation provision

As explained in accounting policy 5 on page 42, an equalisation provision is established in the financial statements. The effect of this provision is to reduce shareholders' funds by Lm11,534 (2001: Lm nil). The increase in the provision during the year had the effect of decreasing the balance on the technical account for general business and the profit on ordinary activities before taxation by Lm17,744.

(229,604)

(191,495)

## 27. Provisions for other risks and charges

Revaluation reserve (note 22)

	Gr	oup	Con	npany
	2002	2001	2002	2001
	Lm	Lm	Lm	Lm
Deferred tax liability	8,558	85,836	8,558	85,836
Provision for severance indemnity	297,151	261,071	-	-
	305,709	346,907	8,558	85,836

Deferred taxation				
	Group		Cor	npany
	2002	2001	2002	2001
	Lm	Lm	Lm	Lm
Balance at 1 January	(198,260)	218,842	(178,682)	218,842
Movements during the year:				
Profit and loss account (note 8)	(545,701)	(187,498)	(168,176)	(167,920)

**Balance at 31 December (net)** (935,897)(198, 260)(538,353)(178,682)

(191,936)

Deferred taxation is calculated on temporary differences under the liability method using a principal tax rate of 35% (2001: 35%). The year end balance comprises:

	Group		Cor	mpany
	2002	2001	2002	2001
	Lm	Lm	Lm	Lm
Temporary differences attributable to fixed assets Temporary differences attributable to unrealised	5,276	11,335	7,676	11,335
capital losses and exchange gains	(45,799)	231,884	(45,358)	231,884
Temporary differences attributable to unabsorbed		(400.077)	(500 405)	(440,700)
tax losses and allowances carried forward	(921,130)	(468, 377)	(526,427)	(448,799)
Other temporary differences	25,756	26,898	25,756	26,898
Balance at 31 December (net)	(935,897)	(198,260)	(538,353)	(178,682)

Deferred income tax assets and liabilities are offset when there is a legally enforceable right to set off a current tax asset against a current tax liability. The following amounts determined after appropriate off-setting are shown in the balance sheet.

	Gr	Group		ipany
	2002	2001	2002	2001
	Lm	Lm	Lm	Lm
Deferred tax asset	(944,455)	(284,096)	(546,911)	(264,518)
Deferred tax liability	8,558	85,836	8,558	85,836
	(935,897)	(198,260)	(538,353)	(178,682)

(229,604)

## 27. Provisions for other risks and charges - continued

### Provision for loss on discontinuing operation

This was established to provide for the estimated costs of running-off the book of international reinsurance acceptances which the Group ceased writing as from 1 November 2000. The directors had initially estimated that the operation of the London branch would be substantially discontinued by 31 December 2002. Although the operations have not been fully discontinued, the directors believe that the impact of the extension required beyond their original estimate will not be significant. It is estimated that all material costs associated with running-off the business have been provided for. The gross provision of Lm82,679 (2001: Lm157,382) has been reduced by offsetting an expected future investment return of Lm72,688 (2001: Lm161,570) on reserves for outstanding claims liabilities.

	Group and Company		
	2002	2001	
	Lm	Lm	
At 1 January	(4,188)	515,993	
Profit and loss account	150,837	30,329	
Utilised during the year	(156,640)	(550,510)	
Balance at 31 December	(9,991)	(4,188)	

The excess of the future investment return over the gross provision amounting to Lm9,991 (2001: Lm4,188) has been classified within other prepayments and accrued income.

Provision for severance indemnity	(	Group
	2002	2001
	Lm	Lm
Balance at 1 January	261,071	240,003
Profit and loss account	24,193	24,930
Currency translation differences	11,887	(3,862)
Balance at 31 December	297,151	261,071

The above represents a provision for the legal obligation to pay a severance indemnity to personnel upon termination of their contract of employment. The obligation arises under Italian legislation and the provision is determined on the basis of length of service and remuneration for each employee whose contract of service is governed by Italian law.

## 28. Amounts owed to credit institutions

	Group an 2002 Lm	2001 Lm
<b>Long term</b> Bank loans	1,589,930	1,586,014

The bank borrowings are secured by a special hypothec on investments.

The interest rate exposure of the borrowings of the Group and the Company was as follows:-

	Group an 2002 Lm	2001 Lm
At floating rates	1,589,930	1,586,014
Weighted average effective interest rate:		
	Group ar 2002	ad Company 2001
Bank loans	4.6%	5.2%
Maturity of long term borrowings:	Group and Company 2002 2000 Lm Lm	
Between 2 and 5 years	1,589,930	1,586,014

## 29. Cash generated from/(used in) operations

Reconciliation of operating profit on ordinary activities before tax to cash generated from/(used in) operations:

Group		Company	
2002	2001	2002	2001
Lm	Lm	Lm	Lm
1,415,950	1,437,643	899,753	1,292,663
-	-	(675,534)	(211,960)
(250,843)	(124,631)	(250,843)	(124,631)
, .	164,824	113,076	127,863
		(156,640)	(550,510)
	32,244	-	-
245,000	-	245,000	-
24,193	24,930	-	-
23,206	(12,509)	16,015	7,378
		(2,633)	1,091
(673,307)	(1,074,588)	(372,558)	(1,044,302)
105,388	(35,671)	103,625	(35,671)
	(1.705.095)	1.445.764	36,807
(1,421,253)	(88,903)	(529,337)	847,883
` ´ ´ -		(142,265)	(147,175)
6,496,327	2,910,013	(494,081)	299,718
(26,272)	(429,796)	20,957	(495,318)
708,709	(100,599)	(147,153)	(510,031)
17,453	100,566	(25,895)	108,891
8,095,259	549,009	47,251	(397,304)
	1,415,950  (250,843) 170,641 (156,640) 222,546 245,000 24,193 23,206 (2,633) (673,307)  105,388 1,196,794 (1,421,253) 6,496,327 (26,272) 708,709 17,453	2002 Lm 2001 Lm  1,415,950 1,437,643  (250,843) (124,631) 170,641 164,824 (156,640) (550,510) 222,546 32,244 245,000 - 24,193 24,930 (12,509) (2,633) 1,091 (673,307) (1,074,588)  105,388 (35,671) (1,074,588) (1,705,095) (1,421,253) (88,903) (4,96,327 (26,272) (429,796) 708,709 (100,599) 17,453 100,566	2002 Lm         2001 Lm         2002 Lm           1,415,950         1,437,643         899,753           -         -         (675,534)           (250,843)         (124,631)         (250,843)           170,641         164,824         113,076           (156,640)         (550,510)         (156,640)           222,546         32,244         -           245,000         -         245,000           24,193         24,930         -           23,206         (12,509)         16,015           (2,633)         1,091         (2,633)           (673,307)         (1,074,588)         (372,558)           105,388         (35,671)         103,625           1,196,794         (1,705,095)         1,445,764           (1,421,253)         (88,903)         (529,337)           -         -         -           6,496,327         2,910,013         (494,081)           (26,272)         (429,796)         20,957           708,709         (100,599)         (147,153)           17,453         100,566         (25,895)

## 30. Cash and cash equivalents

For the purpose of the cash flow statement, the year end cash and cash equivalents comprise the following:

	Group		Company	
	2002	2001	2002	2001
	Lm	Lm	Lm	Lm
Cash at bank and in hand Time deposits and treasury bills maturing	5,543,343	3,311,177	1,119,365	1,445,692
within three months	4,507,656	3,045,277	2,664,173	1,296,616
	10,050,999	6,356,454	3,783,538	2,742,308

Deposits held with banks, included in cash at bank and in hand, earn interest as follows:

	Group		Company	
	2002	2001	2002	2001
	Lm	Lm	Lm	Lm
At floating rates	5,341,215	2,954,565	1,062,627	1,128,063
At fixed rates	15,545	30,352	-	-
	5,356,760	2,984,917	1,062,627	1,128,063
Weighted average effective interest rate	2.1%	2.4%	2.5%	2.8%

### 31. Financial instruments

The nature of the Group's operations implies that financial instruments are extensively used in the course of its activities. The Group did not make use of derivative financial instruments during the years ended 31 December 2002 and 2001. The Group is potentially exposed to a range of risks that are managed as outlined below.

### **Currency risk**

The Group's exposure to foreign exchange risk is managed through a combination of:

- (a) maintaining a portion of the Group's investments, as would equate to the Group's foreign liabilities, in a mix of currencies broadly matching that in which the liabilities are stated.
- (b) managing other foreign currency investments in a manner which minimises variations from the basket of currencies that determines the value of the Maltese lira.

### **Credit risk**

Financial assets which potentially subject the Group to concentration of credit risk consist principally of cash at bank, debtors and investments. The Group's cash is placed with quality financial institutions. Debtors are presented net of an allowance for doubtful debts as follows:

	Group		Company	
	2002	2001	2002	2001
	Lm	Lm	Lm	Lm
Provision for bad and doubtful debts	569,707	395,000	65,000	65,000

Credit risk with respect to debtors is limited due to the large number of customers comprising the Group's debtor base. Credit risk in respect of concentration of investments is not considered by the directors to be significant in view of the credit standing of the issuers. The Group has in place internal control structures to assess and monitor credit exposures and risk thresholds. The Group places limits on the level of credit risk undertaken from the main categories of financial instruments.

### 31. Financial instruments - continued

#### Fair values

The fair value of publicly traded available-for-sale securities is based on quoted market bid prices at the balance sheet date. Unquoted equities are stated at a directors' valuation, in most cases by reference to the net asset backing of the investee. The following table summarises the carrying amounts and fair values of the main financial assets and liabilities not presented on the Group and Company balance sheet at their fair value.

	Group		Company	
	Carrying value 2002 Lm	Fair value 2002 Lm	Carrying value 2002 Lm	Fair value 2002 Lm
Financial investments Held-to-maturity investments Other originated loans and receivables	3,547,455 3,204,004	3,800,134 3,415,729	- 2,801,304	2,985,417
	6,751,459	7,215,863	2,801,304	2,985,417
	G	roup	Coi	npany
	Carrying	Fair	Carrying	Fair
	value	value	value	value
	2001	2001	2001	2001
	Lm	Lm	Lm	Lm
Financial investments	0.000 707	0.500.440		
Held-to-maturity investments	3,360,767	3,500,113	-	-
Other originated loans and receivables	4,276,095	4,466,843	3,051,100	3,228,283
	7,636,862	7,966,956	3,051,100	3,228,283

At 31 December 2002 and 2001, the carrying amounts of the Group's other financial assets and liabilities approximated their fair values.

### Liquidity risk

The Group's liquidity risk is considered to be relatively insignificant by the directors in view of the nature of its main financial assets and liabilities. Listed securities are considered to be realisable as they are listed either on the Malta Stock Exchange or on a recognised foreign stock exchange.

#### **Market risk**

The Group's financial assets are susceptible to market price risk arising from uncertainties about future prices of these instruments. The directors manage this risk by reviewing on a regular basis market value fluctuations arising on the Group's investments.

### Interest rate risk

The Group's income and operating cash flows are substantially independent of changes in market interest rates. Notes 15 to 18, 28 and 30 incorporate interest rate and maturity information with respect to the Group's assets and liabilities. Up to the balance sheet date the Group did not have any hedging policy with respect to interest rate risk as exposure to such risks was not deemed to be significant by the directors.

### 32. Commitments

#### **Capital commitments**

	Group a	Group and Company	
	2002	2001	
	Lm	Lm	
Authorised and not contracted for	600,670	660,000	

### Operating lease commitments - where the company is a lessor

The future minimum lease payments receivable under non-cancellable operating leases are as follows:

	Group		Company	
	2002	2001	2002	2001
	Lm	Lm	Lm	Lm
Not later than 1 year	116,256	233,843	80,256	157,259
Later than 1 year and not later than 5 years	213,179	404,797	69,179	250,651
Later than 5 years	43,100	72,000	-	-
	372,535	710,640	149,435	407,910

## 33. Contingencies

The Company has given guarantees to third parties amounting to Lm25,000 (2001: Lm25,000) not arising under contracts of insurance. At 31 December 2002 and 2001, the Company and the Group had a contingent tax liability of Lm163,000 arising in respect of property sold to an associated company.

### 34. Related party transactions

The Group has an agreement with Middlesea Valletta Life Assurance Company Limited for the sharing of certain common administrative costs.

During 2001 the Company sold investment property to this associated undertaking for a consideration of Lm2,803,750. The unrealised profit element arising on this transaction amounting to Lm1,078,960 was credited against the net investment in the participating interest within the Group's balance sheet (see note 14). This gain will only be recognised by the Group upon the disposal of the said investment by the associated undertaking.

Two directors are shareholders in companies that act as insurance agents for Middlesea Insurance p.l.c. Another director is a shareholder of a company acting as investment consultant to Middlesea Insurance p.l.c.

The Group has entered into reinsurance arrangements with three companies who are shareholders and who are represented on the Company's board. All transactions with related parties are carried out at arm's length.

### 35. Statutory information

Middlesea Insurance p.l.c. is a public limited company and is incorporated in Malta.

COM 140503





\_\_\_\_\_ M A L T A \_\_\_\_\_